



Being deep in the woods sparks a knowing. There's a know-how that's been handed from generations past, stitched into a heavy wool coat. There's also one that lives in the "now," demanding smart gear for the mission at hand.

We understand our deep need to be outdoors as both a calling and an answer — a calling to get out and explore. To discover the sensation of pulling your boots out of the mud at the bottom of a bog. To feel the thrill of cresting the ridge and seeing nothing but rolling hills.

What we find along the way is the answer. A silent response to "What does this all mean? What is it all for?"

When we pull on our boots in the frosty morning air, we pick our path. And our path is one that's FOREVER FORWARD®.



## CONTENTS

• Hunt	1-25
• Waders	26-39
• Outdoor	40-49
• Utility	50-63
• Industrial	64-75
• Youth	76-77
<ul> <li>Accessories</li> </ul>	78-83



# **DUR COMMITMENT**

## DEDICATED TO THE LAND.

## DEVOTED TO THE HUNT.









#### PRESERVING THE HUNT.

Hunting is a way of life. And we proudly support it. Together with the National Wild Turkey Federation we are conserving wild turkeys and protecting our deep hunting heritage.

#### THE FUTURE STARTS TODAY.

For generations, we have been a part of the agriculture community. Today that continues as we partner with the FFA to support young men and women who are preparing for careers and leadership in agriculture.

#### MEET THE MARSH.

The first time hunting waterfowl is an incredible experience. To encourage more people to join in the sport, we are proud to support First Hunt, North America's largest waterfowl hunter recruitment program.

#### **BOOTS ON THE GROUND.**

Managing a sustainable deer population is a year-round responsibility. So we've partnered with the National Deer Association to inspire action through research, education, and new hunter recruitment to ensure a bright future for deer hunting.











# **DUR DIFFERENCE**



## **AEROFORM**

#### TECHNOLOGY

They say form follows function. We say function follows AeroForm. Our revolutionary AeroForm technology injects liquid polyurethane into a mold around every boot's core to create a lightweight and waterproof shell that's unequaled in comfort and durability. AeroForm. It's something you have to feel to believe.

#### 1. POLYURETHANE SHELL

Delivers a glove-like fit around your foot while being lightweight, flexible and insulating.

#### 2. OUTSOLE

Premium-grade rubber outsole joins the polyurethane shell, creating an inseparable bond.

#### 3. FOOTBED

Adds an extra layer of cushioning while being removable for a custom fit.

#### 4. MIDSOLE

Delivers incredible cushioning, shock absorption and insulation underfoot.

#### 5. SHANK

Covers your entire arch area for added support and protection when climbing trees or traversing rough terrain.

\* U.S. Utility Patent No. 8984776

## ALPHA CONSTRUCTION

Boss. Ruler. Chief. Alpha is a term for the leader of the pack, and our Alpha construction proves that. It's built with hand-laid natural rubber over neoprene for durability, flexibility and waterproof protection you can trust.

#### 1. PREMIUM RUBBER

Best-in-class rubber is hand-laid around the core for a precise fit with multiple layers placed in key areas for support and durability. When finished, its scent-free and waterproof protection can't be beat.

#### 2. NEOPRENE CORE

Offers waterproof comfort in the wettest of conditions. It is also extremely flexible to ensure your boot comes on and off with ease.

#### 3. INSULATION

A layer of lightweight Thinsulate  $^{\text{IM}}$  Ultra Insulation wraps your foot for warmth and added comfort.

#### 4. SHANK

Offers protection underfoot when climbing ladders and stability while walking on uneven surfaces.

#### 5. FOOTBED

Adds an extra layer of cushioning and is removable for a custom fit.

#### 6. OUTSOLE

Molded with premium-grade rubber to ensure it won't turn rock-hard in the cold or sticky-soft in the heat.





## AIR-CIRC

#### SYSTEM

#### Climate Control For Your Feet.

Our multilayered Air-Circ system promotes airflow inside of the boot, keeping feet cooler and drier. To do this, we combine a perforated foam liner with a thick mesh layer that together draws moisture away from the foot and allows air to circulate within the boot.

#### 1. NEOPRENE CORE

Delivers flexible waterproof comfort.

#### 2. MESH LAYER

Provides airflow within the boot and adds cushioning comfort.

#### 3. PERFORATED LINER

Draws moisture into the mesh layer for faster drying and allows air to circulate against the feet.

## **LACROSSE BOOT**

## SIGNATURE FEATURES









#### **ANKLE FIT**

Say goodbye to sloppy-fitting rubber boots. Our ankle fit is precise and comfortable to keep your feet from pulling loose in deep mud.

#### **ACTIVE FIT**

Easy on. Easy off. Our Active Fit features a more athletic and glove-like feel.

The neoprene core adds foot-hugging cushion all around your foot as well as flexibility in all of the right places.

#### **ZXT RUBBER**

Abrasion resistant. Ozone resistant. Incredibly hard to tear. ZXT rubber takes our already premium rubber compound to the next level. It's stronger, more durable and ready to protect your feet from the harshest conditions.

### **FUNCTIONAL GUSSET**

Big calves. Little calves. No problem. Our signature gusset accommodates various calf sizes and also make it easy to tuck pants in. Plus, it allows you to roll down the boot when it gets warm.







STYLE	HEIGHT	WEIGHT	COLOR/PATTERN	INSULATION
351300	6"	2.7 LBS	STONE	NON-INSULATED
351301	6"	2.7 LBS	MOSSY OAK® ORIGINAL BOTTOMLAND®	NON-INSULATED

SIZES: 7, 8-12, 13, 14, 15M; 8-12, 13, 14W LINING: AIR MESH FOOTBED: REMOVABLE EVA SHANK: ESS

- ► Hand-laid premium rubber over a 5mm neoprene core for flexible, waterproof comfort
- Side-zipper for easy on/off
- PU footbed for lasting cushion and comfort
- Thick, cushioning EVA midsole delivers shock absorption and rebound underfoot
- Active Fit for a secure, comfortable fit on foot
- Oversized shank covers the entire arch area for added stability and support
- Multilayer rubber on toe and heel for added durability
- Designed to have an athletic fit, the DP6 last features an 8mm heel-to-toe drop with slightly more width in the forefoot for stability.
- Women's styles available





#### **ALPHATERRA**

Designed for traction in any terrain, this outsole features non-loading center lugs and larger perimeter lugs for stability. 535812

NEW

535810









VIBRAM® SAN JUAN A do-it-all outsole that provides confident traction and conquers diverse terrains.

STYLE	HEIGHT	WEIGHT	COLOR/PATTERN	INSULATION	
535810	4"	2.2 LBS	DARK OLIVE	NON-INSULATED	
535812	4"	2.2 LBS	GUNMETAL/ORANGE	NON-INSULATED	

SIZES: 7-12, 13, 14, 15M; 8-12, 13, 14W LINING: GORE-TEX FOOTBED: POLYURETHANE SHANK: TPU

- Leather with lightweight abrasion-resistant material upper for rugged durability
- ▶ GORE-TEX 100% waterproof, breathable lining for protection from the elements
- Thick, cushioning EVA midsole delivers added insulation and shock absorption underfoot
- Women's styles available

## **⇒** SAN JUAN

535850

NFW





VIBRAM® SAN JUAN A do-it-all outsole that provides confident traction and conquers diverse terrains.

STYLE	HEIGHT	WEIGHT	COLOR/PATTERN	INSULATION
535850	3"	2.0 LBS	DARK OLIVE	NON-INSULATED

SIZES: 7-12, 13, 14, 15M; 8-12, 13, 14W LINING: MESH FOOTBED: POLYURETHANE SHANK: TPU

- Leather with lightweight abrasion-resistant material upper for rugged durability
- Thick, cushioning EVA midsole delivers added insulation and shock absorption underfoot
- Women's styles available







VIBRAM® MONT Built for reliable grip and performance in high alpine environments.

 STYLE
 HEIGHT
 WEIGHT
 COLOR/PATTERN
 INSULATION

 533610
 7"
 3.1 LBS
 GUNMETAL/ORANGE
 NON-INSULATED

 533611
 7"
 3.1 LBS
 BROWN/GOLD
 NON-INSULATED

SIZES: 7-12, 13, 14, 15M; 8-12, 13, 14W LINING: GORE-TEX FOOTBED:

FOOTBED: REMOVABLE PU

SHANK: BI-FIT BOARD

- SuperFabric® textile and TecTuff PU-infused leather upper provides extreme abrasion-resistance and lasting durability
- GORE-TEX 100% waterproof, breathable lining for protection from the elements
- ▶ Bi-Fit stability board evenly distributes weight underfoot for lasting comfort in the most extreme terrain
- HexGuard rubber mud guard provides superior abrasion resistance and added durability
- Molded PU footbed offers cushion and long-lasting shape
- Lightweight EVA midsole delivers cushioning and shock absorption underfoot
- Ball bearing loop and open-hook hardware for easy, consistent lacing

## **⇒** 7MAG





564223

STYLE HEIGHT WEIGHT COLOR/PATTERN INSULATION 564220 3.0 LBS **BROWN** NON-INSULATED 564223 8" 3.2 LBS **BROWN** 400G 564227 REALTREE EDGE™ 800G 3.2 LBS

**SIZES:** 8-12, 13, 14M; 8-12, 13, 14W

LINING: DRY-CORE®

FOOTBED: POLYURETHANE

SHANK: TPU

- Suede with lightweight abrasion-resistant material upper for rugged durability
- 100% waterproof Dry-Core® lining and Thinsulate™ Ultra insulation for protection from the elements
- Rubber mud guard provides superior abrasion resistance and added durability
- Thick, cushioning EVA midsole delivers added insulation and shock absorption underfoot
- Women's styles available



7MAG

Multi-directional lugs
allow for flex, adapting to
the ground and offering
traction in extreme terrain.



#### 516330



STYLE	HEIGHT	WEIGHT	COLOR/PATTERN	INSULATION
516330	7"	2.9 LBS	BROWN	NON-INSULATED
516334	7"	3.3 LBS	BROWN	400G

SIZES: 7-12, 13, 14M; 8-12, 13, 14W LINING: GORE-TEX FOOTBED: REMOVABLE PU SHANK: NYLON

- Nubuck leather with lightweight abrasion-resistant material upper for rugged durability
- BORE-TEX 100% waterproof breathable lining and Thinsulate™ Ultra insulation for protection from the elements
- DuraFit rubber heel cup locks heel in place for a secure fit and provides stability
- Exclusive Vibram® Lodestar outsole with omni-directional lugs provides superior traction in all conditions
- Oversized X-shank evenly distributes weight underfoot and offers stability for day-long comfort
- Lightweight EVA midsole delivers cushioning and shock absorption underfoot
- Molded PU footbed offers cushion and long-lasting shape
- Metal eyelet and open-hook lace hardware
- ▶ HexGuard rubber toe provides extreme abrasion resistance and added durability



#### VIBRAM® LODESTAR

Omni-directional lugs give this outsole superior traction in any condition.

### **WINDROSE**

#### 513360











SIZES: 7-12, 13, 14, 15M; 8-12, 13, 14W LINING: DRY-CORE® FOOTBED: REMOVABLE PU SHANK: TPU

- Nubuck leather with lightweight abrasion-resistant material upper for rugged durability
- 100% waterproof Dry-Core® lining and Thinsulate™ Ultra Insulation for protection from the elements
- DuraFit rubber heel cup locks heel in place for a secure fit and provides stability
- Thick, cushioning EVA midsole delivers added insulation and shock absorption underfoot
- Multi-directional non-loading lugs provide increased surface area for stability on uneven terrain
- Women's styles available



WINDROSE

A versatile outsole with multi-directional lugs for traction in varying terrain.

### **CLEAR SHOT**

542160







542162



STYLE	STYLE HEIGHT WEIGHT		COLOR/PATTERN	INSULATION	
542160	8"	3.3 LBS	MOSSY OAK® BREAK-UP COUNTRY™	NON-INSULATED	
542161	8"	3.4 LBS	MOSSY OAK® BREAK-UP COUNTRY™	400G	
542162	8"	3.8 LBS	REALTREE EDGE™	800G	

**SIZES:** 7-12, 13, 14, 15M; 8-12, 13, 14W LINING: DRY-CORE® FOOTBED: REMOVABLE PU

- Nubuck leather with lightweight abrasion-resistant material upper for rugged durability
- 100% waterproof Dry-Core<sup>®</sup> lining and Thinsulate™ Ultra Insulation for protection from the elements
- Multi-directional non-loading lugs provide increased surface area for stability on uneven terrain
- Women's styles available



CROSSHAIR An all-terrain outsole with consistent stability and traction.







PERMAFROST Built for maximum performance in cold weather conditions.

STYLE	HEIGHT	WEIGHT	COLOR/PATTERN	INSULATION
566710	9"	4.0 LBS	MOSSY OAK® BREAK-UP COUNTRY™	1200G
566712	9"	4.3 LBS	MOSSY OAK® BREAK-UP COUNTRY™	2000G

**SIZES:** 8-12, 13, 14, 15M; 8-12, 13, 14, 15, 16W [566710]; 8-12, 13, 14, 15, 16W [566712] **LINING:** DRY-CORE® **FOOTBED:** REMOVABLE EVA **SHANK:** NYLON

- 100% waterproof Dry-Core<sup>®</sup> lining and Thinsulate™ Ultra Insulation for protection from the elements
- Full-grain leather with lightweight 900 Denier nylon upper for rugged durability
- Polyurethane-coated leather in high wear areas for added abrasion resistance
- Deep lug outsole with 90-degree heel for maximum traction on the ground and when climbing ladders
- Specially formulated outsole rubber won't harden in cold temperatures

## **HUNT PAC EXTREME**

283160





ICE GRIP
Built for traction and
warmth underfoot in the
coldest of conditions.

SIZES: 8-14 WHOLE SIZES LINING: DRY-CORE® FOOTBED: REMOVABLE EVA SHANK: NYLON

- 100% waterproof Dry-Core® lining/20006 Thinsulate™ Ultra Insulation for comfort in extreme conditions
- Thick, cushioning EVA midsole delivers added insulation underfoot for standing on snow and ice
- Full-grain leather with 1000 Denier nylon upper plus abrasion-resistant toe/heel caps for rugged durability



## **WINDROSE**An all-terrain outsole with consistent stability and traction.

- Full-grain and suede leather with lightweight abrasion-resistant material upper for rugged durability
- Total protection with flexible 360° Snake Guard
- ▶ 100% waterproof Dry-Core® lining
- Rubber toe provides extreme abrasion resistance and added durability
- Thick, cushioning EVA midsole delivers shock absorption and rebound underfoot
- Side-zipper for easy on/off
- Multi-directional non-loading lugs provide increased surface area for stability on uneven terrain
- Women's styles available







STYLE	HEIGHT	WEIGHT	COLOR/PATTERN	INSULATION
521170	17"	3.5 LBS	OLIVE	NON-INSULATED
521172	17"	3.8 LBS	BROWN	NON-INSULATED

**SIZES:** 7-12, 13, 14M; 8-12, 13, 14W **LINING:** MESH [521170]; DRY-CORE® [521172] **FOOTBED:** REMOVABLE PU **SHANK:** FIBERGLASS

- Full-grain leather with abrasion-resistant heel for rugged durability
- ► Total protection with flexible 360° Snake Guard
- ▶ Dry-Core® 100% waterproof protection or quick-drying mesh lining options
- Finger pull holes for easy on
- Welted construction for long-lasting performance



LACROSSE PRAIRIE
Performance in varied

terrain for maximum versatility.

## **⇒** AEROHEAD® SPORT SNAKE BOOT

340227





#### **AERO SPORT**

This all-season outsole with non-loading tread is built to take on the rugged outdoors.

STYLE	HEIGHT	WEIGHT	PATTERN	INSULATION	COMFORT ZONE
340227	16"	4.8 LBS	MOSSY OAK® BREAK-UP COUNTRY™	NON-INSULATED	30 TO 70°F

SIZES: 6-15 WHOLE SIZES LINING: JERSEY FOOTBED: REMOVEABLE EVA SHANK: POLYPROPYLENE

- ▶ Patented AeroForm® technology delivers revolutionary comfort and durability in a markedly quiet boot
- Flexible Snake Guard material for comfortable protection
- Molded polyurethane over a 7mm neoprene core for ultra-lightweight, flexible, waterproof comfort
- ▶ Thick polyurethane midsole for best-in-class cushioning underfoot
- Oversized shank covers the entire arch area for added stability and support
- Polyurethane reinforced shin and Brush Tuff bi-directional material provide abrasion resistance
- Molded kick-off heel plate for easy hands-free removal
- Active Fit with adjustable neoprene gusset for easy on/off and a secure, comfortable fit on foot
- Moisture-wicking and quick-drying polyester jersey liner



**AGILITY**Lightweight for long hauls and durable enough for most any terrain.



STYLE	HEIGHT	WEIGHT	PATTERN	INSULATION	COMFORT ZONE
302420	17"	4.9 LBS	BROWN	NON-INSULATED	20 T0 70°F
302422	17"	4.9 LBS	NWTF MOSSY OAK® OBSESSION™	NON-INSULATED	20 T0 70°F

SIZES: 6-15 WHOLE SIZES LINING: JERSEY FOOTBED: REMOVABLE PU SHANK: NYLON

- ► Hand-laid premium rubber over a 5mm neoprene core for flexible, waterproof comfort
- Flexible Snake Guard material for comfortable protection
- Moisture-wicking and quick-drying polyester jersey liner
- Multilayer rubber provides support and durability with added texture in high-wear areas
- Active Fit locks the heel in place and back gusset is adjustable for a comfortable, secure fit
- > Specially formulated LXA midsole gives athletic shoe-like agility and cushion for all-day use
- Kick-off heel plate allows easy hands-free removal
- Women's styles available



**AGILITY** Lightweight for long hauls and durable enough for most any terrain.

339073





339071

302447



302446





STYLE	HEIGHT	WEIGHT	COLOR/PATTERN	INSULATION	COMFORT ZONE
302446	17"	4.0 LBS	BROWN	NON-INSULATED	20 TO 70F
339071	17"	4.0 LBS	REALTREE EDGE™	NON-INSULATED	20 TO 70F
339073	17"	4.0 LBS	MOSSY OAK® GREENLEAF	NON-INSULATED	20 TO 70F
339075	17"	5.4 LBS	MOSSY OAK® COUNTRY DNA™	800G	-50 TO 40°F
302447	17"	5.5 LBS	BROWN	1200G	-60 TO 30F
339072	17"	5.5 LBS	REALTREE EDGE™	1200G	-60 TO 30F

SIZES: 6-15 WHOLE SIZES

LINING: JERSEY

FOOTBED: REMOVABLE EVA

SHANK: NYLON

- ► Hand-laid premium rubber over a 5mm neoprene core for flexible, waterproof comfort
- Moisture-wicking and quick-drying polyester jersey liner
- Multilayer rubber provides support and durability with added texture in high-wear areas
- Active Fit locks the heel in place and back gusset is adjustable for a comfortable, secure fit
- > Specially formulated LXA midsole gives athletic shoe-like agility and cushion for all-day use
- ► Kick-off heel plate allows easy hands-free removal
- Women's styles available





BURLY® PRO A non-loading outsole tailored, by style, to take on mud, snow and everything in between.

376048



376056



STYLE	HEIGHT	WEIGHT	COLOR/PATTERN	INSULATION	COMFORT ZONE
376048	18"	4.8 LBS	FIRST LITE FUSION	NON-INSULATED	30 TO 80°F
376056	18"	4.8 LBS	BROWN	NON-INSULATED	30 TO 80°F
376067	18"	4.8 LBS	MOSSY OAK® COUNTRY DNA™	NON-INSULATED	30 TO 80°F

SIZES: 6-15 WHOLE SIZES LINING: JERSEY FOOTBED: REMOVABLE EVA SHANK: NYLON

- ► Hand-laid premium rubber over a 3.5mm neoprene core for flexible, waterproof, scent-free comfort
- Embossed liner increases air circulation inside the boot, wicks moisture and is quick drying
- Active Fit with adjustable neoprene gusset for easy on/off and a secure, comfortable fit on foot
- Multilayer rubber on the toe and heel plus a double-layer vamp for added support and durability
- Women's styles available

## **⇒** ALPHABURLY™ PRO INSULATED

376069

NEW



376014



376030 SIDE-ZIPPER



376037



376018



376032



376050



376021



376035



376057





BURLY® PRO A non-loading outsole tailored, by style, to take on mud, snow and everything in between.

## **⇒** ALPHABURLY™ PRO INSULATED

376012





**BURLY® PRO** A non-loading outsole tailored, by style, to take on mud, snow and

everything in between.

	STYLE	HEIGHT	WEIGHT	COLOR/PATTERN	INSULATION	COMFORT ZONE
	376012	18"	5.0 LBS	REALTREE EDGE™	400G	-30 TO 60°F
	376014	18"	5.2 LBS	GORE OPTIFADE WATERFOWL TIMBER	800G	-50 TO 40°F
	376021	18"	5.2 LBS	REALTREE MAX-5®	800G	-50 TO 40°F
	376035	18"	5.2 LBS	GORE OPTIFADE ELEVATED II	800G	-50 TO 40°F
ZIP >	376030	18"	5.5 LBS	REALTREE EDGE™	1000G	-60 TO 30°F
	376069	18"	5.5 LBS	MOSSY OAK® COUNTRY DNA™	1000G	-60 TO 30°F
	376018	18"	5.5 LBS	GORE OPTIFADE ELEVATED II	1600G	-70 TO 30°F
	376032	18"	5.5 LBS	REALTREE EDGE™	1600G	-70 TO 30°F
	376037	18"	5.5 LBS	GORE OPTIFADE WATERFOWL MARSH	1600G	-70 TO 30°F
	376050	18"	5.5 LBS	FIRST LITE CIPHER	1600G	-70 TO 30°F
	376057	18"	5.5 LBS	BROWN	1600G	-70 TO 30°F

SIZES: 6-15 WHOLE SIZES LINING: JERSEY FOOTBED: REMOVABLE EVA SHANK: NYLON

- ► Hand-laid premium rubber over a 3.5mm neoprene core for flexible, waterproof, scent-free comfort
- Embossed liner increases air circulation inside the boot, wicks moisture and is quick drying
- Active Fit with adjustable neoprene gusset for easy on/off and a secure, comfortable fit on foot
- Multilayer rubber on the toe and heel plus a double-layer vamp for added support and durability
- Women's styles available



AGILITY Lightweight for long hauls and durable enough for most any terrain.



340226



340228



STYLE	HEIGHT	WEIGHT	COLOR/PATTERN	INSULATION	COMFORT ZONE
340222	16"	4.8 LBS	MOSSY OAK® BREAK-UP COUNTRY™	NON-INSULATED	0 T0 70° F
340226	16"	4.8 LBS	GORE OPTIFADE MARSH	NON-INSULATED	0 T0 70° F
340228	16"	4.8 LBS	REALTREE EDGE™	NON-INSULATED	0 T0 70° F
340231	16"	4.8 LBS	REALTREE TIMBER™	NON-INSULATED	0 T0 70° F

SIZES: 6-15 WHOLE SIZES LINING: JERSEY FOOTBED: REMOVABLE EVA SHANK: POLYPROPYLENE

- Patented AeroForm® technology delivers revolutionary comfort and durability in a markedly quiet boot
- Molded polyurethane over a 3.5mm neoprene core for ultra-lightweight, flexible, waterproof comfort
- Thick polyurethane midsole for best-in-class cushioning and insulation underfoot
- Oversized shank covers the entire arch area for added stability and support
- Polyurethane reinforced shin and Brush Tuff bi-directional material provide abrasion resistance
- Flexible neoprene folds down for comfort in warmer conditions
- Molded kick-off heel plate for easy hands-free removal
- Active Fit with adjustable neoprene gusset for easy on/off and a secure, comfortable fit on foot
- Moisture wicking and quick-drying polyester jersey liner
- Snake boot version available; see pg. 09 for details

## **⇒** AEROHEAD® SPORT INSULATED

340224





**AGILITY** Lightweight for long hauls and durable enough for most any terrain.

340223



340229



340230



340234



STYLE	HEIGHT	WEIGHT	COLOR/PATTERN	INSULATION	COMFORT ZONE
340223	16"	5.0 LBS	BROWN	14MM / 800G EQUIVALENT	-50 TO 40° F
340224	16"	5.0 LBS	MOSSY OAK® BOTTOMLAND®	14MM / 800G EQUIVALENT	-50 TO 40° F
340229	16"	5.0 LBS	GORE OPTIFADE ELEVATED II	14MM / 800G EQUIVALENT	-50 TO 40° F
340230	16"	5.0 LBS	REALTREE EDGE™	14MM / 800G EQUIVALENT	-50 TO 40° F
340234	16"	5.0 LBS	FIRST LITE SPECTER	14MM / 800G EQUIVALENT	-50 TO 40° F

SIZES: 6-15 WHOLE SIZES LINING: JERSEY FOOTBED: REMOVABLE EVA SHANK: POLYPROPYLENE

- Patented AeroForm® technology delivers revolutionary comfort and durability in a markedly quiet boot
- Molded polyurethane over a 7mm neoprene core for ultra-lightweight, flexible, waterproof comfort
- Thick polyurethane midsole for best-in-class cushioning and insulation underfoot
- Oversized shank covers the entire arch area for added stability and support
- Polyurethane reinforced shin and Brush Tuff bi-directional material provide abrasion resistance
- Flexible neoprene folds down for comfort in warmer conditions
- Molded kick-off heel plate for easy hands-free removal
- Active Fit with adjustable neoprene gusset for easy on/off and a secure, comfortable fit on foot
- Moisture wicking and quick-drying polyester jersey liner

**COMFORT ZONE** 

40 TO 90°F

40 TO 90°F

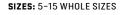
40 TO 90°F

**COMFORT ZONE** 

-20 TO 70°F

-20 TO 70°F





HEIGHT

18"

18"

18"

STYLE

150040

322142

322143

STYLE

266040

266041

HEIGHT

18"

18"

SIZES: 5-15 WHOLE SIZES

LINING: NYLON

4.5 LBS

4.5 LBS

4.5 LBS

WEIGHT COLOR/PATTERN

**OD GREEN** 

FOOTBED: REMOVABLE EVA

**SHANK: FIBERGLASS** 

INSULATION

NON-INSULATED

NON-INSULATED

NON-INSULATED

INSULATION

**SHANK: FIBERGLASS** 

FOAM

FOAM

► Hand-laid premium ZXT Rubber for durable, waterproof, scent-free protection

ZXT Rubber is ozone, abrasion and tear resistant with added tensile strength

Multilayer rubber on the toe and heel plus a double-layer, ribbed vamp for added durability

MOSSY OAK® ORIGINAL BOTTOMLAND®

MOSSY OAK® COUNTRY DNA™

Ankle Fit locks the heel in place and top strap is adjustable for a comfortable, secure fit



**CHEVRON CLEATED** Trusted for generations because of its reliable traction in a variety of wet and muddy conditions.



## **BURLY® CLASSIC**

266041



266040



<ul> <li>Hand-laid premium ZXT Rubber for durable, waterproof, scent-free protection</li> </ul>

REALTREE TIMBER™

WEIGHT PATTERN

LINING: NYLON

OD GREEN

4.5 LBS

4.5 LBS

- ZXT Rubber is ozone, abrasion and tear resistant with added tensile strength
- 9mm wool felt midsole and polymeric foam insulation for warmth around the foot
- Multilayer rubber on the toe and heel plus a double-layer, ribbed vamp for added durability and support

FOOTBED: REMOVABLE EVA

Ankle Fit locks the heel in place and top strap is adjustable for a comfortable, secure fit



**CHEVRON CLEATED** Trusted for generations because of its reliable traction in a variety of wet and muddy conditions.

### Visit our other sections for more hunting boots, including these styles:

#### YOUTH











## Looking for our other classic green rubber styles? You can find them in the Utility section:














## You can find our classic green hip boots in the Waders section:





## SAN JUAN MID





VIBRAM® SAN JUAN

A do-it-all outsole that provides confident traction and conquers diverse terrains.

STYLE	HEIGHT	WEIGHT	COLOR/PATTERN	INSULATION
535811	4"	1.8 LBS	DARK OLIVE	NON-INSULATED

SIZES: 5-10, 11M LINING: GORE-TEX FOOTBED: POLYURETHANE SHANK: TPU

- Leather with lightweight abrasion-resistant material upper for rugged durability
- GORE-TEX 100% waterproof, breathable lining for protection from the elements
- Thick, cushioning EVA midsole delivers added insulation and shock absorption underfoot
- Multi-directional non-loading lugs provide increased surface area for stability on uneven terrain

## **SAN JUAN**

535851





#### VIBRAM® SAN JUAN

A do-it-all outsole that provides confident traction and conquers diverse terrains.

STYLE	HEIGHT	WEIGHT	COLOR/PATTERN	INSULATION
535851	3"	1.6 LBS	DARK OLIVE	NON-INSULATED

SIZES: 5-10, 11M LINING: MESH FOOTBED: POLYURETHANE SHANK: TPU

- Leather with lightweight abrasion-resistant material upper for rugged durability
- Thick, cushioning EVA midsole delivers added insulation and shock absorption underfoot
- Multi-directional non-loading lugs provide increased surface area for stability on uneven terrain

### **ALPHATERRA**





**ALPHATERRA** 

Designed for traction in any terrain, this outsole features non-loading center lugs and larger perimeter lugs for stability.

STYLE	HEIGHT	WEIGHT	COLOR/PATTERN	INSULATION
351303	6"	2 LBS	BLACK/WHITE	NON-INSULATED

SIZES: 5-10, 11M LINING: AIR MESH FOOTBED: REMOVABLE EVA SHANK: ESS

- ► Hand-laid premium rubber over a 5mm neoprene core for flexible, waterproof comfort
- PU footbed for lasting cushion and comfort
- Thick, cushioning EVA midsole delivers shock absorption and rebound underfoot
- Active Fit for a secure, comfortable fit on foot
- Oversized shank covers the entire arch area for added stability and support
- Multilayer rubber on toe and heel for added durability
- Designed to have an athletic fit, the DP6 last features an 8mm heel-to-toe drop with slightly more width in the forefoot for stability.

## 7MAG

564221





7MAG Multi-directional lugs allow for flex, adapting to the ground and offering

traction in extreme terrain.

STYLE	HEIGHT	WEIGHT	COLOR/PATTERN	INSULATION
564221	6"	2.0 LBS	BROWN	NON-INSULATED
564224	6"	2.2 LBS	BROWN	400G

SIZES: 5-10, 11M LINING: DRY-CORE® FOOTBED: POLYURETHANE SHANK: TPU

- Suede with lightweight abrasion-resistant material upper for rugged durability
- 100% waterproof Dry-Core® lining and Thinsulate Ultra insulation for protection from the elements
- Rubber mud guard provides superior abrasion resistance and added durability
- Thick, cushioning EVA midsole delivers added insulation and shock absorption underfoot
- Multi-directional non-loading lugs provide increased surface area for stability on uneven terrain

#### 513364

**WINDROSE** 





WINDROSE

A versatile outsole with multi-directional lugs for traction in varying terrain.

STYLE	HEIGHT	WEIGHT	COLOR/PATTERN	INSULATION
513364	8"	2.9 LBS	REALTREE EDGE™	600G

SIZES: 5-10, 11M LINING: DRY-CORE® FOOTBED: REMOVABLE PU SHANK: TPU

- Nubuck leather with lightweight abrasion-resistant material upper for rugged durability
- 100% waterproof Dry-Core® lining and Thinsulate™ Ultra Insulation for protection from the elements
- DuraFit rubber heel cup locks heel in place for a secure fit and provides stability
- Thick, cushioning EVA midsole delivers added insulation and shock absorption underfoot
- Multi-directional non-loading lugs provide increased surface area for stability on uneven terrain

## **CLEAR SHOT**

#### 542165





**RETICLE**Versatile traction with angled lugs that shed mud and debris.

STYLE	HEIGHT	WEIGHT	COLOR/PATTERN	INSULATION
542165	8"	3.1 LBS	BROWN	8006

SIZES: 5-10, 11M LINING: DRY-CORE® FOOTBED: REMOVABLE PU SHANK: TPU

- Nubuck leather with lightweight abrasion-resistant material upper for rugged durability
- ▶ 100% Dry-Core® lining and Thinsulate™ Ultra Insulation for protection from the elements
- Multi-directional non-loading lugs provide increased surface area for stability on uneven terrain



WINDROSE
A versatile outsole
with multi-directional
lugs for traction in

varying terrain.

STYLE	HEIGHT	WEIGHT	COLOR/PATTERN	INSULATION
501001	15"	3.4 LBS	NWTF MOSSY OAK® OBSESSION™	NON-INSULATED

SIZES: 5-10, 11M LINING: DRY-CORE® FOOTBED: REMOVABLE PU SHANK: NYLON

- Full-grain and suede leather with lightweight abrasion-resistant material upper for rugged durability
- Total protection with flexible 360° Snake Guard
- ▶ 100% waterproof Dry-Core® lining
- Rubber toe provides extreme abrasion resistance and added durability
- Thick, cushioning EVA midsole delivers shock absorption and rebound underfoot
- Side-zipper for easy on/off
- ▶ Multi-directional non-loading lugs provide increased surface area for stability on uneven terrain

**COMFORT ZONE** 

20 TO 70°F

-60 TO 30F

### **ALPHA AGILITY SNAKE BOOT**









**AGILITY** Lightweight for long hauls and durable enough for most any terrain.

STYLE	HEIGHT	WEIGHT	COLOR/PATTERN	INSULATION	COMFORT ZONE
302421	15"	3.8 LBS	BROWN/GREEN	NON-INSULATED	20 T0 70°F
302423	15"	3.8 LBS	NWTF MOSSY OAK® OBSESSION™	NON-INSULATED	20 TO 70°F

SIZES: 5-11 WHOLE SIZES

STYLE

302443

339070

**HEIGHT** 

15"

15"

SIZES: 5-11 WHOLE SIZES

LINING: JERSEY

FOOTBED: REMOVABLE EVA

SHANK: NYLON

Hand-laid premium rubber over a 5mm neoprene core for flexible, waterproof comfort

Flexible Snake Guard material for comfortable protection

Moisture-wicking and quick-drying polyester jersey liner

Multilayer rubber provides support and durability with added texture in high-wear areas

Active Fit locks the heel in place and back gusset is adjustable for a comfortable, secure fit

Specially formulated LXA midsole gives athletic shoe-like agility and cushion for all-day use

Kick-off heel plate allows easy hands-free removal

## **ALPHA AGILITY**

302443



339070



Hand-laid premium rubber over a 5mm neoprene core for flexible, waterproof comfort

COLOR/PATTERN

BROWN/GREEN

BROWN/GREEN

Moisture-wicking and quick-drying polyester jersey liner

LINING: JERSEY

WEIGHT

3.5 LBS

4.3 LBS

Multilayer rubber provides support and durability with added texture in high-wear areas

Active Fit locks the heel in place and back gusset is adjustable for a comfortable, secure fit

Specially fomulated LXA midsole compound gives athletic shoe-like agility and cushion for all-day use

FOOTBED: REMOVABLE EVA

INSULATION

1200G

NON-INSULATED

SHANK: NYLON

Kick-off heel plate allows easy hands-free removal



**AGILITY** Lightweight for long hauls and durable enough for most any terrain.







STYLE	HEIGHT	WEIGHT	PATTERN	INSULATION	COMFORT ZONE
376026	15"	4.0 LBS	REALTREE EDGE™	NON-INSULATED	30 TO 80°F
376031	15"	4.8 LBS	MOSSY OAK® BREAK-UP COUNTRY™	1600G	-70 TO 30°F

SIZES: 5-11 WHOLE SIZES LINING: JERSEY FOOTBED: REMOVABLE EVA SHANK: NYLON

- ► Hand-laid premium rubber over a 3.5mm neoprene core for flexible, waterproof, scent-free comfort
- Embossed liner increases air circulation inside the boot, wicks moisture and is quick drying
- Active Fit with adjustable neoprene gusset for easy on/off and a secure, comfortable fit on foot
- Multilayer toe and heel plus double-layer vamp for added support and durability



BURLY® PRO
A non-loading outsole
tailored, by style, to take
on mud, snow and
everything in between.



<b>BOOT SIZE</b> WADERS ARE AVAILABLE IN FULL SIZES AND ONE WIDTH ONLY. IT IS RECOMMENDED
THAT HALF SIZES ORDER THE NEXT FILL SIZE LISTED ON THE CHART

**INSEAM** MEASUREMENT FROM CROTCH TO FLOOR

**OUTSEAM** MEASUREMENT FROM ARMPIT TO FLOOR

**CHEST/WAIST** MEASUREMENT AROUND WIDEST PART OF CHEST OR WAIST MEASUREMENTS MAY VARY +/- 1" DEPENDING ON STYLE.

# ALPHA® AGILITY SELECT WADERS

BOOT SIZE	CHEST	WAIST	HIP	THIGH	INSEAM	OUTSEAM
7 MEDIUM	44	43	44	28	37.5	56
8 MEDIUM	46	45	46	29	37.5	56
9 MEDIUM	46	45	46	29	38.5	59
10 MEDIUM	50	49	50	31	38.5	59
11 MEDIUM	50	49	50	31	38.5	59
12 MEDIUM	50	49	50	31	39.5	62
13 MEDIUM	52	51	52	32	39.5	62
14 MEDIUM	52	51	52	32	39.5	62
15 MEDIUM	54	54	55	33.5	41.5	61
10 KING	54	55	55	33.5	39.5	61
11 KING	54	55	55	33.5	39.5	61
12 KING	56	57	57	34.5	40.5	64
13 KING	56	57	57	34.5	40.5	64
14 KING	58	59	59	35.5	41.5	67
8 STOUT	50	51	52	31.5	36.5	55
9 STOUT	50	51	52	31.5	36.5	55
10 STOUT	54	55	56	33.5	37.5	68
11 STOUT	54	55	56	33.5	37.5	68
12 STOUT	58	59	60	34.5	38.5	61

BOOT SIZE	INSEAM	OUTSEAM	CHEST/WAIST	EXPANDABLE CHEST/WAIST
7 MEDIUM	33	51	44	60
8 MEDIUM	33	51	44	60
9 MEDIUM	33	53	47	63
10 MEDIUM	34	53	47	63
11 MEDIUM	35	55	50	66
12 MEDIUM	35	55	50	66
13 MEDIUM	36	56	52	68
14 MEDIUM	36	56	52	68
15 MEDIUM	37	58	54	70
10 KING	36	56	52	
11 KING	37	57	52	
12 KING	37	57	55	
13 KING	38	59	57	
14 KING	38	59	57	
8 STOUT	32	51	49	
9 STOUT	33	52	52	
10 STOUT	33	52	52	
11 STOUT	34	53	55	
12 STOUT	34	53	55	

BREATHABLE WADERS [ALL EXCEPT WETLANDS]

BOOT SIZE	INSEAM	OUTSEAM	HIP	CHEST/WAIST
7 MEDIUM	35	56	52	47
8 MEDIUM	36	57	54	49
9 MEDIUM	36	59	56	51
10 MEDIUM	37	61	58	53
11 MEDIUM	37	62	60	55
12 MEDIUM	37	63	61	56
13 MEDIUM	38	65	62	57
14 MEDIUM	38	66	63	58
15 MEDIUM	40	68	65	60
10 KING	38	63	63	58
11 KING	38	64	65	60
12 KING	38	65	66	61
13 KING	39	67	67	62
14 KING	39	68	68	63
8 STOUT	35	57	59	54
9 STOUT	35	58	61	56
10 STOUT	36	60	63	58
11 STOUT	36	61	65	60
12 STOUT	36	62	66	61

NEOPRENE WADERS CAN ACCOMMODATE A RANGE OF SIZES DUE TO THE HIGH DEGREE OF STRETCH.

**BOOT SIZE** WADERS ARE AVAILABLE IN FULL SIZES AND ONE WIDTH ONLY. IT IS RECOMMENDED THAT HALF SIZES ORDER THE NEXT FULL SIZE LISTED ON THE CHART.

INSEAM MEASUREMENT FROM CROTCH TO FLOOR OUTSEAM MEASUREMENT FROM ARMPIT TO FLOOR

CHEST/WAIST MEASUREMENT AROUND WIDEST PART OF CHEST OR WAIST

MEASUREMENTS MAY VARY +/- 1" DEPENDING ON STYLE.



#### AGILITY

This outsole features versatile traction to keep you moving no matter the conditions.

#### 725360 / INSULATED / ZIP







#### 725363 / INSULATED / ZIP



	STYLE	PATTERN/COLOR	BOOT INSULATION	UPPER INSULATION
ZIP >	725360	REALTREE MAX-5®	1600G	120G
	725361	REALTREE MAX-5®	1600G	120G
ZIP >	725363	MOSSY OAK® BOTTOMLAND®	1600G	120G
ZIP >	725366	BROWN	1600G	120G

**SIZES:** 7-15 [REG]; 10-14 [KING]; 8-12 [STOUT] WHOLE SIZES FOOTBED: REMOVEABLE PU SHANK: NYLON

#### **UPPER**

- Lightweight, breathable, abrasion-resistant nylon is 100% waterproof with double-stitched and taped seams
- Removable liner with 1206 quilted insulation delivers lightweight warmth and provides seasonal flexibility
- Y-back suspenders stay put, comfortably allowing for a wide range of movement
- Belt and elastic suspenders are adjustable and feature buckle closures for durability
- Drop Top easy conversion from chest to pant wader [non-zip styles]
- Top can be lowered without removing suspenders for easy conversion from chest to pant wader [ zip styles]
- Convenient, waterproof tech pouch holds accessories
- Integrated neoprene stretch-fit shell loops for convenience
- Optional YKK waterproof front zipper for easy on/off [725360, 725363, 725366]

- Hand-laid premium rubber over a 7mm neoprene core for flexible, waterproof comfort
- 1600G Thinsulate™ Ultra Insulation for lightweight warmth
- Moisture-wicking and quick-drying polyester jersey liner
- Multilayer rubber provides support and durability with added texture in high-wear areas
- Active Fit for easy on/off and a secure, comfortable fit on foot
- Specially formulated LXA midsole compound gives athletic shoe-like agility and cushion for all-day use





SWAMP-LITE
A versatile outsole made
for superior traction in mud,
marsh and everywhere
in between.



STYLE	PATTERN/COLOR	BOOT INSULATION	UPPER INSULATION
736126	REALTREE MAX-7 <sup>®</sup>	1600G	60G
736128	MOSSY OAK® ORIGINAL BOTTOMLAND®	1600G	60G

SIZES: 7-15 [REG]; 10-14 [KING]; 8-12 [STOUT] WHOLE SIZES FOOTBED: REMOVEABLE EVA SHANK: STEEL

#### **UPPER**

- Lightweight, breathable and abrasion-resistant nylon is 100% waterproof with double-stitched and taped seams
- ► 60G quilted insulation delivers lightweight warmth
- ▶ Belt and elastic suspenders are adjustable and feature buckle closures for durability
- Top-loading pocket and fleece-lined hand warmer pocket for storage

- ► Hand-laid premium rubber over a 3.5mm neoprene core for flexible, waterproof comfort
- ▶ 1600G Thinsulate™ Ultra Insulation for lightweight warmth
- Active Fit for easy on/off and a secure, comfortable fit on foot
- Multilayer rubber on toe, heel and vamp for added protection and support
- Abrasion-resistant toe and heel caps for added durability





SWAMP LITE
A versatile outsole made
for superior traction
in mud, marsh and
everywhere in between.

SIZES: 7-15 [REG] FOOTBED: REMOVEABLE EVA SHANK: NYLON [700082]

#### **UPPER**

- Lightweight, breathable, abrasion-resistant nylon is 100% waterproof with double-stitched and taped seams
- ▶ 120G quilted insulation delivers lightweight warmth
- Removable elastic suspenders allow for conversion from chest to pant wader
- Detachable belt and adjustable side straps for a customized, secure fit
- Oversized front water-resistant pocket for storage

- Hand-laid premium rubber for durable, waterproof protection
- Insulated styles feature a 3.5mm neoprene ocre for flexible, waterproof comfort
- ► Thinsulate™ Ultra Insulation for lightweight warmth
- Insulated styles feature Active Fit for easy on/off and a secure, comfortable fit on foot
- Multilayer rubber on the toe, heel and vamp for added protection and support
- Abrasion-resistant toe and heel caps for added durability

# **BRUSH TUFF EXTREME ATS**

700055





ATS An all-terrain, nonloading outsole designed for traction and stability.

STYLE	PATTERN	BOOT INSULATION	UPPER INSULATION
700055	REALTREE MAX-5®	1600G	5MM NEOPRENE

SIZES: 7-14 [REG]; 10-14 [KING] WHOLE SIZES FOOTBED: REMOVABLE EVA SHANK: STEEL

#### **UPPER**

- ▶ Heavyweight and insulating 5mm fleece-lined neoprene is 100% waterproof with double-stitched and taped seams
- Fleece lined interior for warmth and comfort
- Polyurethane reinforced knees and seat, plus abrasion-resistant Brush Tuff bi-directional material for protection and durability
- ► Hand warmer, top-loading pocket and built-in shell holder provide storage
- Buckled straps can be used as a belt when the wader is folded down

- Hand-laid premium rubber for durable, waterproof comfort
- 1600G Thinsulate™ Ultra Insulation for superior warmth
- Multilayer rubber on the toe, heel and vamp for added protection and support
- Ribbed vamp and abrasion-resistant toe cap for added durability

#### **⇒** SUPER BRUSH TUFF®





TRAC-LITE A multi-purpose outsole that's known for its reliable traction in slippery conditions.

SIZES: 7-14 [REG]; 10-14 [KING]; 8-12 [STOUT] WHOLE SIZES FOOTBED: REMOVABLE EVA SHANK: STEEL

#### **UPPER**

- Heavyweight and insulating 5mm neoprene is 100% waterproof
- Durably waterproofed with Armor Weld liquid rubber protective coating over double-stitched and taped seams
- Polyurethane reinforced knees and seat, plus abrasion-resistant Brush Tuff bi-directional material for protection and durability
- Hand warmer, internal zipper pocket and top-loading pocket provide storage
- Buckled straps can be used as a belt when the wader is folded down

- Hand-laid premium rubber for durable, waterproof comfort
- 1200G Thinsulate™ Ultra Insulation plus 9mm felt midsole for warmth all around the foot
- Molded kick-off heel plate for easy hands-free removal
- Multilayer rubber on the toe, heel and vamp for added protection and support



SWAMP-LITE
A versatile outsole made
for superior traction in mud,
marsh and everywhere
in between.



	STYLE	PATTERN	BOOT INSULATION	UPPER INSULATION
	700312	REALTREE MAX-5®	1000G	3.5MM NEOPRENE
EXP >	700316	REALTREE MAX-5®	1000G	3.5MM NEOPRENE
γ>	700320	REALTREE MAX-5®	1000G	3.5MM NEOPRENE

SIZES: 7-15 [REG] WHOLE SIZES FOOTBED: REMOVABLE EVA SHANK: STEEL EXP: EXPANDABLE STYLE Y: YOUTH STYLES [13-8 WHOLE SIZES]

#### **UPPER**

- ▶ Insulating 3.5mm stretch neoprene is 100% waterproof with double-stitched and taped seams
- Polyurethane reinforced knees and seat, plus abrasion-resistant Brush Tuff bi-directional material for protection and durability
- Hand warmer, top-loading pocket and built-in call holder provide storage
- Buckled straps can be used as a belt when the wader is folded down
- Expandable option with up to 16" additional torso width and more room in the thigh
- See pg. 76 for the full details and specs of youth styles

- Hand-laid premium rubber for durable, waterproof comfort
- ▶ 1000G Thinsulate™ Ultra Insulation for warmth
- Ankle Fit locks the heel in place for a comfortable, secure fit
- Multilayer rubber with abrasion-resistant toe and heel caps for added durability

# LACROSSE FALL 2023 CATALOG

# **GRANGE® HIP BOOT**







**CHEVRON CLEATED** Trusted for generations because of its reliable traction in a variety of wet and muddy conditions.

STYLE	HEIGHT	WEIGHT	COLOR	INSULATION	COMFORT ZONE
154040	32"	7.0 LBS	OD GREEN	NON-INSULATED	40 TO 90°F

SIZES: 5-14 WHOLE SIZES FOOTBED: REMOVABLE EVA SHANK: FIBERGLASS

- ► Hand-laid premium ZXT Rubber for durable, waterproof protection
- ZXT Rubber is ozone, abrasion and tear resistant with added tensile strength
- Multilayer rubber on the toe and heel plus a double-layer, ribbed vamp for added durability and support
- Ankle Fit locks the heel in place and internal calf harness is adjustable for a comfortable, secure fit
- Air Grip outsole features a studded design that is self-cleaning and delivers superior traction

# **BURLY® HIP BOOT**







AIR GRIP Studded design is non-loading and delivers superior traction in both mud and snow.

STYLE	HEIGHT	WEIGHT	COLOR	INSULATION	COMFORT ZONE
700001	32"	7.0 LBS	OD GREEN	600G	-30 TO 60°F

SIZES: 5-15 WHOLE SIZES FOOTBED: REMOVABLE EVA SHANK: FIBERGLASS

- Hand-laid premium ZXT Rubber for durable, waterproof protection
- ZXT Rubber is ozone, abrasion and tear resistant with added tensile strength
- 600G Thinsulate™ Ultra Insulation for warmth around the foo
- Multilayer rubber on the toe and heel plus a double-layer, ribbed vamp for added durability and support
- Ankle Fit locks the heel in place and internal calf harness is adjustable for a comfortable, secure fit
- Air Grip outsole features a studded design that is self-cleaning and delivers superior traction

# 156040



CHEVRON CLEATED
Trusted for generations
because of its reliable
traction in a variety of
wet and muddy conditions.

STYLE	HEIGHT	WEIGHT	COLOR	INSULATION	COMFORT ZONE
156040	32"	7.0 LBS	OD GREEN	NON-INSULATED	40 TO 90°F

SIZES: 6-16 WHOLE SIZES FOOTBED: REMOVABLE EVA SHANK: FIBERGLASS

- ► Hand-laid premium ZXT Rubber for durable, waterproof, scent-free protection
- ZXT Rubber is ozone, abrasion and tear resistant with added tensile strength
- Multilayer rubber on the toe and heel plus a double-layer, ribbed vamp for added durability
- Internal calf harness and top-band snaps are adjustable for a comfortable, secure fit

# **TRAPLINE**

700066






**TRAC-LITE**A multi-purpose outsole that's known for its reliable traction in slippery conditions.

STYLE	HEIGHT	WEIGHT	COLOR	INSULATION	COMFORT ZONE
700066	32"	6.0 LBS	FOREST GREEN	WOOL FELT	-20 T0 70°F

SIZES: 6-16 WHOLE SIZES FOOTBED: REMOVABLE EVA SHANK: FIBERGLASS

- ► Hand-laid premium ZXT Rubber for durable, waterproof, scent-free protection
- ZXT Rubber is ozone, abrasion and tear resistant with added tensile strength
- Wool felt lining around the calf and foot for added warmth
- ► Heavy-duty canvas lining around the thigh with internal pull straps for easier on/off
- Multilayer rubber on the toe and heel plus a double-layer, ribbed vamp for added durability



# **WOMEN WADER SIZE CHARTS**

HAIL CALL WADER 700090

BOOT SIZE	INSEAM	OUTSEAM	CHEST	WAIST	HIP	THIGH
6 REGULAR	35.5	56	45	43	45	28
7 REGULAR	36.5	57	47	44	47	29
8 REGULAR	36.5	57	47	44	47	29
9 REGULAR	37.5	58	49	46	49	30
10 REGULAR	37.5	58	49	46	49	30

ESTUARY WADER 700314

BOOT SIZE	INSEAM	OUTSEAM	CHEST	WAIST	HIP	THIGH
6 REGULAR	30.5	47.5	41	36	44	26.5
7 REGULAR	31.5	48.5	43	38	45	27
8 REGULAR	31.5	48.5	43	38	45	27
9 REGULAR	32.5	49.5	46	41	47	28
10 REGULAR	32.5	49.5	46	41	47	28

NEOPRENE WADERS CAN ACCOMMODATE A RANGE OF SIZES DUE TO THE HIGH DEGREE OF STRETCH.

**BOOT SIZE** WADERS ARE AVAILABLE IN FULL SIZES AND ONE WIDTH ONLY. IT IS RECOMMENDED THAT HALF SIZES ORDER THE NEXT FULL SIZE LISTED ON THE CHART.

INSEAM MEASUREMENT FROM CROTCH TO FLOOR OUTSEAM MEASUREMENT FROM ARMPIT TO FLOOR

CHEST/WAIST MEASUREMENT AROUND WIDEST PART OF CHEST OR WAIST

MEASUREMENTS MAY VARY +/- 1" DEPENDING ON STYLE.





**SWAMP-LITE**A versatile outsole made for superior traction in mud, marsh and everywhere in between.

STYLE	PATTERN	BOOT INSULATION	UPPER INSULATION
700090	REALTREE MAX-5®	1600G	60G

SIZES: 6-10 [REGULAR] WHOLE SIZES FOOTBED: REMOVABLE EVA SHANK: STEEL

#### **UPPER**

- Lightweight, breathable and abrasion-resistant nylon is 100% waterproof with double-stitched and taped seams
- 60G quilted insulation delivers lightweight warmth
- Four side torso gussets and top drawstring are adjustable expand or tighten as needed for a customized fit
- Y-back suspenders stay put, comfortably allowing for a wide range of movement
- ▶ Belt and elastic suspenders are adjustable and feature buckle closures for durability
- Removable front pouch with fleece hand warmer pocket and top loading pocket provide versatile storage
- Top can be lowered without removing suspenders for easy conversion from chest to pant wader

- ► Hand-laid premium rubber over a 3.5mm neoprene core for flexible, waterproof comfort
- ▶ 1600G Thinsulate™ Ultra Insulation for lightweight warmth
- Active Fit for easy on/off and a secure, comfortable fit on foot
- Multilayer rubber on toe, heel and vamp for added protection and support
- Abrasion-resistant toe and heel caps for added durability





**SWAMP-LITE**A versatile outsole made for superior traction in mud, marsh and everywhere in between.

STYLE	PATTERN	BOOT INSULATION	UPPER INSULATION
700314	REALTREE MAX-5®	1200G	3.5MM NEOPRENE

SIZES: 6-10 [REGULAR] WHOLE SIZES FOOTBED: REMOVABLE EVA SHANK: STEEL

#### **UPPER**

- Insulating 3.5mm stretch neoprene is 100% waterproof with double-stitched and taped seams
- Polyurethane reinforced knees and seat, plus abrasion-resistant Brush Tuff bi-directional material for protection and durability
- Front gusset is adjustable expand or tighten as needed for a customized fit
- Cross-back suspenders stay put, comfortably allowing for a wide range of movement
- Belt and elastic suspenders are adjustable and feature buckle closures for durability
- Fleece lined hand warmer pockets and interior pocket provide storage

- ► Hand-laid premium rubber over a 3.5mm neoprene core for flexible, waterproof comfort
- ▶ 1200G Thinsulate™ Ultra Insulation for lightweight warmth
- Active Fit for easy on/off and a secure, comfortable fit on foot
- Multilayer rubber on toe, heel and vamp for added protection and support
- Abrasion-resistant toe and heel caps for added durability



# Visit the Accessories section (page 7979) for cold weather liners and footbeds:

#### **LINERS**







#### **FOOTBEDS**









FLEX SHIELD INSOLE
Pg. 80

SHANK: NYLON

612440







AQUA

An outsole for trekking around town, hunt camp and everywhere else in between.



STYLE	HEIGHT	WEIGHT	PATTERN / COLOR	INSULATION	COMFORT ZONE
612440	4.5"	3.3 LBS	GREEN	NON-INSULATED	30 TO 80°F
612441	4.5"	3.3 LBS	BROWN	NON-INSULATED	30 TO 80°F
612442	4.5"	3.3 LBS	GRAPHITE	NON-INSULATED	30 TO 80°F
612481	4.5"	3.3 LBS	DARK GRAY	NON-INSULATED	30 TO 80°F

SIZES: 7-15 WHOLE SIZES LINING: AIR MESH FOOTBED: REMOVABLE EVA

- ► Hand-laid premium rubber over a 3mm neoprene core for flexible, waterproof comfort
- Air-Circ System uses a quick-drying mesh liner to circulate air in the boot, keeping feet cooler and drier
- Active Fit for a secure, comfortable fit on foot
- Back pull tab for easy on
- Multilayer rubber on the toe and heel plus a double-layer, ribbed vamp for added durability

# **ALPHA MUDDY MID**

612460





AQUA An outsole for trekking around town, hunt camp and everywhere else in between.

SIZES: 7-15 WHOLE SIZES LINING: FLEECE FOOTBED: REMOVABLE PU SHANK: NYLON

- ▶ Hand-laid premium rubber over a 3.5mm neoprene core for flexible, waterproof comfort
- Fleece lined for added warmth
- Active Fit for a secure, comfortable fit on foot
- Back pull tab for easy on
- Multilayer knurled rubber around the toe for added durability

**COMFORT ZONE** 

20 TO 70°F

20 TO 70°F

### **AERO TIMBER TOP SHEARLING**

SIDE ZIPPER







TIMBER TOP An outsole built for traction on wet and slushy ground.

STYLE	HEIGHT	WEIGHT	COLOR	INSULATION	COMFORT ZONE
667211	8"	3.3 LBS	CLAY BROWN	SHEARLING	10 TO 60°F

INSULATION

NON-INSULATED

NON-INSULATED

SHANK: POLYPROPYLENE

SIZES: 7-14 WHOLE SIZES LINING: SHEARLING FOOTBED: REMOVABLE PU **SHANK:** POLYPROPYLENE

- AeroForm® technology delivers revolutionary comfort and durability
- Molded polyurethane shell for ultra-lightweight, flexible, waterproof comfort
- Shearling lined for added warmth and comfort
- Seamless transition from upper to shell
- Suede leather upper is water resistant
- Back pull tab and side zipper for easy on/off
- Women's styles available

STYLE

664531

664532

# **AERO TIMBER TOP SLIP-ON**

664532





Ae	roForm® technology	delivers revolutionary	, comfort and durability

LINING: UNLINED

WEIGHT COLOR

3.8 LBS

3.8 LBS

Molded polyurethane shell for ultra-lightweight, flexible, waterproof comfort

FOOTBED: REMOVABLE PU

**CLAY BROWN** 

GRAY/BLACK

- Seamless transition from upper to shell
- Suede leather upper is water resistant
- Back pull tab for easy on

HEIGHT

SIZES: 7-14 WHOLE SIZES

Women's styles available



TIMBER TOP An outsole built for traction on wet and slushy ground.

SHANK: STEEL

#### AERO TIMBER TOP







STYLE	HEIGHT	WEIGHT	PATTERN / COLOR	INSULATION	COMFORT ZONE
664501	10"	4.1 LBS	CLAY BROWN	NON-INSULATED	20 TO 70°F
664504	10"	4.1 LBS	GRAY/BLACK	NON-INSULATED	20 TO 70°F

SIZES: 7-14 WHOLE SIZES LINING: UNLINED FOOTBED: REMOVABLE PU SHANK: POLYPROPYLENE

- AeroForm® technology delivers revolutionary comfort and durability
- Molded polyurethane shell for ultra-lightweight, flexible, waterproof comfort
- Seamless transition from upper to shell
- Suede leather upper is water resistant
- Back pull tab and open-wide lacing for easy on/off
- Women's styles available



TIMBER TOP An outsole built for traction on wet and slushy ground.

# **UPLANDER II**

273122



MAN

ROPE CLEATED
The ideal outsole for
slip-resistant traction
in snow and slush.

STYLE	HEIGHT	WEIGHT	COLOR	INSULATION	COMFORT ZONE
273122	10"	3.4 LBS	BROWN	NON-INSULATED	40 TO 90°F

SIZES: 7-15 WHOLE SIZES LINING: UNLINED FOOTBED: REMOVABLE AIR CUSHION

- Diled and distressed full-grain leather upper is water resistant
- ► Hand-laid premium rubber bottom is 100% waterproof
- Back pull tab and open-wide lacing for easy on/off
- Women's styles available

COMFORT ZONE

-10 TO 60°F

SHANK: STEEL

#### 273120





in snow and slush.

STYLE WEIGHT COLOR HEIGHT INSULATION **COMFORT ZONE** 273120 7" 3.0 LBS BROWN NON-INSULATED 40 TO 90°F

SIZES: 7-15 WHOLE SIZES LINING: UNLINED FOOTBED: REMOVABLE AIR CUSHION

INSULATION

200G

SHANK: STEEL

- Diled and distressed full-grain leather upper is water resistant
- Hand-laid premium rubber bottom is 100% waterproof
- Back pull tab for easy on

STYLE

273124

HEIGHT

10"

# **⇒** MESQUITE II

273124



SIDE ZIPPER



SIZES: 7-15 WHOLE SIZES LINING: POLYESTER FOOTBED: REMOVABLE AIR CUSHION

Diled and distressed full-grain leather upper is water resistant

BROWN

Hand-laid premium rubber bottom is 100% waterproof

WEIGHT COLOR

≥ 200G Thinsulate™ Insulation for added warmth

4.6 LBS

Back pull tab and side zipper for easy on/off

# ROPE CLEATED

The ideal outsole for slip-resistant traction in snow and slush.

**COMFORT ZONE** 

-40 T0 50°F

-40 TO 50°F

**COMFORT ZONE** 

-60 TO 30°F

-60 TO 30°F

INSULATION

FOAM

FOAM

600801



SIZES: 7-14 WHOLE SIZES LINING: REMOVABLE FOAM SHANK: STEEL

**BROWN** 

**BLACK** 

WEIGHT COLOR

5.2 LBS

5.2 LBS

- Suede with full-grain leather and durable nylon upper is water resistant
- Hand-laid premium rubber bottom is 100% waterproof with abrasion-resistant toe and heel
- Removable foam liner provides cushion and warmth throughout the boot
- Back pull tab and open-wide lacing for easy on/off

WEIGHT

5.0 LBS

5.0 LBS

Women's styles available

HEIGHT

14"

14"

SIZES: 7-16 WHOLE SIZES

HEIGHT

11"

11"

STYLE

600801

600802

STYLE

664550

664552



**SNOW GRIP** A rugged outsole that's built for traction in cold, slick conditions.

# **AERO INSULATOR**

664552



664550



Patented AeroForm® technology delivers revolutionary comfort and durability
---

- 10mm molded polyurethane shell for ultra-lightweight, warm, flexible, waterproof comfort
- Fully fleece-lined 5mm neoprene core for added warmth and comfort

COLOR

**BLACK** 

**BROWN** 

LINING: FLEECE

15mm dual-density polyurethane midsole for best-in-class cushioning, support and insulation underfoot

INSULATION

FOOTBED: REMOVABLE PU

15MM INSULATION [1000G EQUIVALENT]

15MM INSULATION [1000G EQUIVALENT]

SHANK: POLYPROPYLENE

- Polyurethane reinforced shin provides added durability
- Oversized shank covers the entire arch area for added stability and support
- Molded kick-off heel plate for easy hands-free removal
- Active Fit with adjustable neoprene gusset for easy on/off and a secure, comfortable fit on foot
- Safety toe with metatarsal protection version available, see pg. 65 for the full details and specs

## **⇒** ICE KING

#### 600014





TRAC-LITE A multi-purpose outsole that's known for its reliable traction in slippery conditions.

STYLE	HEIGHT	WEIGHT	COLOR	INSULATION	COMFORT ZONE
600014	10"	6.6 LBS	BROWN	400G + FOAM	-70 TO 30°F

SIZES: 7-15 WHOLE SIZES LINING: REMOVABLE FOAM SHANK: STEEL

- Full-grain leather upper is water resistant
- ▶ Hand-laid premium rubber bottom is 100% waterproof with abrasion-resistant toe cap
- 400G Thinsulate™ Ultra Insulation wraps the foot for added warmth
- Removable poly foam liner with 6mm felt underfoot provides cushion and warmth for all day comfort
- 8mm felt midsole for added insulation underfoot that won't compress over time
- Back pull tab and open-wide lacing for easy on/off

# **⇒ ICEMAN**

#### 600008





TRAC-LITE A multi-purpose outsole that's known for its reliable traction in slippery conditions.

STYLE	HEIGHT	WEIGHT	COLOR	INSULATION	COMFORT ZONE
600008	10"	6.2 LBS	BLACK	9MM WOOL FELT	-60 TO 30°F

SIZES: 7-15 WHOLE SIZES LINING: REMOVABLE FELT SHANK: STEEL

- Full-grain leather upper is water resistant
- ▶ Hand-laid premium rubber bottom is 100% waterproof with abrasion-resistant toe cap
- Wool felt liner is highly insulating, wicks moisture away from the foot and won't compress over time
- 9mm wool felt liner is removable for quick drying
- Back pull tab and open-wide lacing for easy on/off



**COMFORT ZONE** 

10 TO 60°F

10 TO 60°F

SHANK: POLYPROPYLENE

#### ALPHA MEADOW

656142



656143



STYLE HEIGHT WEIGHT COLOR INSULATION COMFORT ZONE 656142 3.5" **BLACK** NON-INSULATED 30 TO 80°F 2.4 LBS 656143 3.5" 2.4 LBS **CLOVER GREEN** 30 TO 80°F NON-INSULATED

SIZES: 5-11 WHOLE SIZES

LINING: AIR MESH

FOOTBED: REMOVABLE EVA

INSULATION

SHEARLING

SHEARLING

SHANK: NYLON

Hand-laid premium rubber over a 2mm neoprene core for flexible, waterproof comfort

Air-Circ System uses a quick-drying mesh liner to circulate air in the boot, keeping feet cooler and drier

Active Fit for a secure, comfortable fit on foot

Back pull tab for easy on

Multilayer rubber around the toe for added durability



MEADOW A versatile outsole that channels water away for reliable traction in most conditions.

# **AERO TIMBER TOP SHEARLING**

667212



667321



SIDE ZIPPER



SIZES: 5-11 WHOLE SIZES	LINING: SHEARLING	FOOTBED: REMOVABLE PU
AeroForm® technolog	y delivers revolutiona	ry comfort and durability

COLOR

**CLAY BROWN** 

**CLAY BROWN** 

- Molded polyurethane shell for ultra-lightweight, flexible, waterproof comfort
- Shearling lined for added warmth and comfort

WEIGHT

2.2 LBS

2.5 LBS

- Seamless transition from upper to shell
- Suede leather upper is water resistant
- Back pull tab for easy on

HEIGHT

STYLE

667321

ZIP> 667212



TIMBER TOP An outsole built for traction on wet and slushy ground.

COMFORT ZONE

COMFORT ZONE

20 TO 70°F

20 TO 70°F

20 TO 70°F

20 TO 70°F

# **AERO TIMBER TOP**

664503







SIZES: 5-11 WHOLE SIZES

HEIGHT

8"

8"

STYLE

664503

664505

LINING: UNLINED

FOOTBED: REMOVABLE PU

INSULATION

NON-INSULATED

NON-INSULATED

INSULATION

NON-INSULATED

NON-INSULATED

SHANK: POLYPROPYLENE

AeroForm® technology delivers revolutionary comfort and durability

COLOR

**CLAY BROWN** 

GRAY/BLACK

Molded polyurethane shell for ultra-lightweight, flexible, waterproof comfort

Seamless transition from upper to shell

Suede leather upper is water resistant

Back pull tab and open-wide lacing for easy on/off

WEIGHT

3.0 LBS

3.0 LBS

WEIGHT

3.3 LBS

3.3 LBS



**TIMBER TOP**An outsole built for traction on wet and slushy ground.

# AERO TIMBER TOP SLIP-ON

664534

664533







STYLE

664533

664534

SIZES: 5-11 WHOLE SIZES	LINING: UNLINED	FOOTBED: REMOVABLE PU	SHANK: POLYPROPYLENE
AeroForm® technolog	y delivers revolutio	nary comfort and durability	/

COLOR

**CLAY BROWN** 

GRAY/BLACK

- Molded polygrathons shall for ultra lightweight, flevible, weterproof comfort
- Molded polyurethane shell for ultra-lightweight, flexible, waterproof comfort
- Seamless transition from upper to shell
- Suede leather upper is water resistant
- Back pull tab for easy on

**HEIGHT** 

5"

5"



TIMBER TOP
An outsole built for traction on wet and slushy ground.

# **OUTPOST II**

600803





**SNOW GRIP** A rugged outsole that's built for traction in cold, slick conditions.

STYLE	HEIGHT	WEIGHT	COLOR	INSULATION	COMFORT ZONE
600803	10"	4.2 LBS	BLACK	FOAM	-40 TO 30°F

SIZES: 5-11 WHOLE SIZES LINING: REMOVABLE FOAM SHANK: STEEL

- Suede with full-grain leather and durable nylon upper is water resistant
- ▶ Hand-laid premium rubber bottom is 100% waterproof with abrasion-resistant toe and heel
- ▶ Removable foam liner provides cushion and warmth throughout the boot
- Back pull tab and open-wide lacing for easy on/off

# **UPLANDER II**

635172





**ROPE CLEATED** The ideal outsole for slip-resistant traction in snow and slush.

STYLE	HEIGHT	WEIGHT	COLOR	INSULATION	COMFORT ZONE
635172	6"	3.1 LBS	RUSTIC BROWN	NON-INSULATED	40 TO 90°F


SIZES: 5-11 WHOLE SIZES

**LINING:** UNLINED

FOOTBED: REMOVABLE AIR CUSHION

SHANK: STEEL

- Diled and distressed full-grain leather upper is water resistant
- ► Hand-laid premium rubber bottom is 100% waterproof
- Back pull tab and open-wide lacing for easy on/off







ALL ARDUNDER
A versatile, non-loading
outsole that's built to
take on the mud and
muck from dawn to dusk.







STYLE	HEIGHT	WEIGHT	COLOR	INSULATION	COMFORT ZONE	SAFETY
248310	14"	5.9 LBS	BLACK	5MM NEOPRENE	-20 T0 70°F	ST/MG/PR/EH/OS
248311	14"	4.5 LBS	BLACK	5MM NEOPRENE	-20 T0 70°F	ST/EH/OS
602240	14"	4.0 LBS	BLACK	5MM NEOPRENE	-20 T0 70°F	
602248	14"	4.0 LBS	BROWN	5MM NEOPRENE	-20 T0 70°F	

SIZES: 7-16 WHOLE SIZES [248311, 602240,602248]; 7-14 WHOLE SIZES [248310] LINING: JERSEY

FOOTBED: REMOVABLE PU SHANK: FIBERGLASS TOE: COMPOSITE [248310, 248311]

MIDSOLE: RUBBER [248310] MET GUARD: POLYURETHANE [248310]

ASTM STANDARDS: F2413-18 M I/75 C/75 EH [248311]; F2413-18 M I/75 C/75 MT/75 EH PR [248310]

- ► Hand-laid premium ZXT Rubber over a 5mm neoprene core for durable, flexible, waterproof comfort
- ZXT Rubber is ozone, abrasion and tear resistant with added tensile strength
- Active Fit with adjustable gusset for easy on/off and a secure, comfortable fit on foot
- Textured finger grips and angled top band make it easy to grab hold and pull on
- Molded kick-off heel plate for easy hands-free removal
- Multilayer rubber on the toe, heel and vamp for added durability and support
- Moisture-wicking and quick-drying polyester jersey liner
- Women's styles available

## ALPHA RANGE AIR-CIRC

623380





**ALL AROUNDER** A versatile, self-cleaning

outsole that's built to take on the mud and muck from dawn to dusk.

STYLE	HEIGHT	WEIGHT	COLOR	INSULATION	COMFORT ZONE	SAFETY
623380	14"	4.4 LBS	BROWN	NON-INSULATED	40 TO 90° F	

SIZES: 7-16 WHOLE SIZES LINING: AIR MESH FOOTBED: REMOVABLE PU SHANK: NYLON

- Hand-laid premium ZXT Rubber over a 3.5mm neoprene core for durable, flexible, waterproof comfort
- Air-Circ System uses a quick-drying mesh liner to circulate air in the boot, keeping feet cooler and drier
- Active Fit with adjustable gusset for easy on/off and a secure, comfortable fit on foot
- Textured finger grips and angled top band make it easy to grab hold and pull on
- Molded kick-off heel plate for easy hands-free removal

# **ALPHA LITE**

200063





**ALPHA LITE** Excellent all-around traction for a variety of conditions.

STYLE	HEIGHT	WEIGHT	COLOR	INSULATION	COMFORT ZONE	SAFETY
200063	16"	4.0 LBS	BLACK	5MM NEOPRENE	-20 T0 70°F	

SIZES: 7-14 WHOLE SIZES LINING: JERSEY FOOTBED: REMOVABLE EVA

- ► Hand-laid premium rubber over a 5mm neoprene core for flexible, waterproof comfort
- Active Fit for easy on/off and a secure, comfortable fit on foot
- Multilayer rubber on the toe and heel plus a shin guard for added durability and protection
- Moisture-wicking and quick-drying polyester jersey liner
- Women's styles available





ANTARCTIC

This rugged outsole's multi-dimensional lug pattern makes it ideal for cold weather traction.

644103



644109



STYLE	HEIGHT	WEIGHT	COLOR	INSULATION	COMFORT ZONE	SAFETY
644101	16"	5.4 LBS	BLACK	7MM NEOPRENE	-40 T0 50°F	
644103	16"	6.0 LBS	BLACK	7MM NEOPRENE	-40 T0 50°F	ST/EH
644109	16"	5.4 LBS	BROWN	7MM NEOPRENE	-40 TO 50°F	

SIZES: 7-16 WHOLE SIZES LINING: FLEECE FOOTBED: REMOVABLE PU SHANK: NYLON TOE: COMPOSITE [644103] ASTM STANDARDS: F2413-18 M I/75 C/75 EH [644103]

- ► Hand-laid premium rubber over an insulating 7mm neoprene core for flexible, waterproof comfort
- Fully fleece-lined for added warmth and comfort
- Active Fit with adjustable neoprene gusset for easy on/off and a secure, comfortable fit on foot
- Thick EVA midsole delivers added insulation underfoot
- Women's styles available





CHEVRON CLEATED

Trusted for generations because of its reliable traction in a variety of wet and muddy conditions.

STYLE	HEIGHT	WEIGHT	COLOR	INSULATION	COMFORT ZONE	SAFETY
150040	18"	4.5 LBS	OD GREEN	NON-INSULATED	40 TO 90°F	
<b>SIZES:</b> 5-15	WHOLE SIZ	ES LININ	NG: NYLON	FOOTBED: REMOVABLE EVA	SHANK: FIBERGLAS	S

- ► Hand-laid premium ZXT Rubber for durable, waterproof, scent-free protection
- ZXT Rubber is ozone, abrasion and tear resistant with added tensile strength
- Multilayer rubber on the toe and heel plus a double-layer, ribbed vamp for added durability and support
- Ankle Fit locks the heel in place and top strap is adjustable for a comfortable, secure fit
- Women's styles available

# **⇒** BURLY® CLASSIC

266040





CHEVRON CLEATED

Trusted for generations because of its reliable traction in a variety of wet and muddy conditions.

<b>266040</b> 18" 4.5 LBS OD GREEN FOAM	-20 T0 70°F

SIZES: 5-15 WHOLE SIZES LINING: NYLON FOOTBED: REMOVABLE EVA SHANK: FIBERGLASS

- ► Hand-laid premium ZXT Rubber for durable, waterproof, scent-free protection
- ZXT Rubber is ozone, abrasion and tear resistant with added tensile strength
- 9mm wool felt midsole and polymeric foam insulation for warmth around the foot
- Multilayer rubber on the toe and heel plus a double-layer, ribbed vamp for added durability and support
- Ankle Fit locks the heel in place and top strap is adjustable for a comfortable, secure fit







AIR GRIP
Studded design is non-loading
and delivers superior traction
in both mud and snow.

STYLE	HEIGHT	WEIGHT	COLOR	INSULATION	COMFORT ZONE SAFETY	
266050	18"	5.3 LBS	OD GREEN	FOAM	-20 T0 70°F	
266075	18"	5.5 LBS	FOREST GREEN	800G	-40 T0 50°F	

SIZES: 6-15 WHOLE SIZES [266050, 266075] LINING: NYLON FOOTBED: REMOVABLE EVA SHANK: FIBERGLASS

- Hand-laid premium ZXT Rubber for durable, waterproof protection
- ZXT Rubber is ozone, abrasion and tear resistant with added tensile strength
- 9mm wool felt midsole for added insulation and comfort underfoot
- Polymeric foam or 800G Thinsulate™ Ultra Insulation for warmth
- Multilayer rubber on the toe and heel plus a double-layer, ribbed vamp for added durability and support
- Top strap or gusset for an adjustable fit
- Ankle Fit locks the heel in place for a comfortable, secure fit

# **⇒** BURLY® TRAC-LITE

266060





**TRAC-LITE**A multi-purpose outsole that's known for its reliable traction in slippery conditions.

SIZES: 6-15 WHOLE SIZES LINING: NYLON FOOTBED: REMOVABLE EVA SHANK: FIBERGLASS

- Hand-laid premium ZXT Rubber for durable, waterproof protection
- ZXT Rubber is ozone, abrasion and tear resistant with added tensile strength
- Pomm wool felt midsole and 800G Thinsulate™ Ultra Insulation for warmth around the foot
- Multilayer rubber on the toe and heel plus a double-layer, ribbed vamp for added durability and support
- Ankle Fit locks the heel in place and gusset is adjustable for a comfortable, secure fit

**SHANK:** FIBERGLASS

#### **INSULATED PAC**

#### 260040





**CHEVRON CLEATED** Trusted for generations because of its reliable traction in a variety of wet and muddy conditions.

#### STYLE HEIGHT WEIGHT COLOR INSULATION **COMFORT ZONE** SAFETY -20 TO 70°F 260040 12" 4.9 LBS OD GREEN FOAM

FOOTBED: REMOVABLE EVA

► Hand-laid premium ZXT Rubber for durable, waterproof protection

LINING: NYLON

**SIZES:** 5-15 WHOLE SIZES

- ZXT Rubber is ozone, abrasion and tear resistant with added tensile strength
- 9mm wool felt midsole and polymeric foam insulation for warmth around the foot
- Multilayer rubber on the toe and heel plus a double-layer, ribbed vamp for added durability and support
- Ankle Fit locks the heel in place and lacing can be adjusted for a comfortable, secure fit

# **INSULATED 2-BUCKLE**

#### 267040





TRAC-LITE A multi-purpose outsole that's known for its reliable traction in slippery conditions.

STYLE	HEIGHT	WEIGHT	COLOR	INSULATION	COMFORT ZONE	SAFETY
267040	18"	6.3 LBS	OD GREEN	FOAM	-20 T0 70°F	

SIZES: 6-14 WHOLE SIZES LINING: NYLON FOOTBED: REMOVABLE EVA SHANK: FIBERGLASS

- Hand-laid premium ZXT Rubber for durable, waterproof protection
- ZXT Rubber is ozone, abrasion and tear resistant with added tensile strength
- 9mm wool felt midsole and polymeric foam insulation for warmth around the foot
- Multilayer rubber on the toe and heel plus a double-layer, ribbed vamp for added durability and support
- Opens wide for easy on/off with non-corrosive metal buckles that adjust for a comfortable, secure fit

# ZXT GUARDSMAN

232050





**GUARDSMAN** A slip-resistant outsole for excellent traction in wet conditions.

STYLE	HEIGHT	WEIGHT	COLOR	INSULATION	COMFORT ZONE	SAFETY
232050	16"	4.4 LBS	RUST	NON-INSULATED	40 TO 90°F	EH

SIZES: 6-13 WHOLE SIZES LINING: NYLON FOOTBED: REMOVABLE EVA SHANK: FIBERGLASS ASTM STANDARDS: F28952-18

- Hand-laid premium ZXT Rubber for durable, waterproof protection
- ZXT Rubber is ozone, abrasion and tear resistant with added tensile strength
- Multilayer rubber on the toe and heel plus a double-layer, ribbed vamp for added durability and support
- Ankle Fit locks the heel in place and top strap is adjustable for a comfortable, secure fit

# **ZXT KNEE BOOT**

267180



189010



STYLE

189010

HEIGHT

267180	16"	4.0 LBS	BLACK	NON-INSULATED	40 TO 90°F	EH
C17EC. 6_1E	WHOLESI	7EC   1   1   1	IP. NVI ON	ERRTRER, DEMOVABLE EVA	PHANK, FIDEDOLASS	,

**FOAM** 

INSULATION

**COMFORT ZONE** 

-20 TO 70°F

SAFETY

**SIZES:** 6-15 WHOLE SIZES LINING: NYLON FOOTBED: REMOVABLE EVA ASTM STANDARDS: F28952-18

Hand-laid premium ZXT Rubber for durable, waterproof protection

**BLACK** 

WEIGHT COLOR

4.5 LBS

- ZXT Rubber is ozone, abrasion and tear resistant with added tensile strength
- Available with 9mm wool felt midsole and polymeric foam insulation for warmth around the foot
- Multilayer rubber on the toe and heel plus a double-layer, ribbed vamp for added durability and support
- Added layer of knurled rubber under the arch for protection during shovel work



TRAC-LITE A multi-purpose outsole that's known for its reliable traction in slippery conditions.



SHANK: FIBERGLASS

# ZXT IRRIGATION HIP BOOT

#### 267260





**TRAC-LITE**A multi-purpose outsole that's known for its reliable traction in slippery conditions.

STYLE	HEIGHT	WEIGHT	COLOR	INSULATION	COMFORT ZONE	SAFETY
267260	26"	6.6 LBS	OD GREEN	NON-INSULATED	40 TO 90°F	

FOOTBED: REMOVABLE EVA

► Hand-laid premium ZXT Rubber for durable, waterproof protection

LINING: CANVAS

- > ZXT Rubber is ozone, abrasion and tear resistant with added tensile strength
- Heavy-duty canvas lining for long-lasting wear and easier on/off
- Multilayer rubber on the toe and heel plus a double-layer, ribbed vamp for added durability and support
- Added layer of knurled rubber under the arch for protection during shovel work
- Top strap is adjustable for a comfortable, secure fit

SIZES: 6-14 WHOLE SIZES

# **⇒** PREMIUM HIP BOOT

00152030





**TRAC-LITE**A multi-purpose outsole that's known for its reliable traction in slippery conditions.

STYLE	HEIGHT	WEIGHT	COLOR	INSULATION	COMFORT ZONE	SAFETY
00152030	32"	9.3 LBS	BLACK	NON-INSULATED	40 TO 90°F	
<b>SIZES:</b> 6-14 WI	HOLE SIZES	LINING:	CANVAS	FOOTBED: REMOVABLE EVA	SHANK: FIBERGL	ASS

- Hand-laid premium ZXT Rubber for durable, waterproof protection
- ZXT Rubber is ozone, abrasion and tear resistant with added tensile strength
- Heavy-duty canvas lining with internal pull straps for easier on/off
- Multilayer rubber on the toe and heel plus a double-layer, ribbed vamp for added support and protection
- Added layer of abrasion-resistant rubber on the thigh for more durability



602244



### 602247



STYLE	HEIGHT	WEIGHT	COLOR	INSULATION	COMFORT ZONE
602244	12"	3.3 LBS	BLACK/CERULEAN	5MM NEOPRENE -20 TO 70°	
602247	12"	3.3 LBS	BLACK/TAN	5MM NEOPRENE	-20 T0 70°F

SIZES: 5-11 WHOLE SIZES LINING: JERSEY FOOTBED: REMOVABLE PU SHANK: FIBERGLASS

- ► Hand-laid premium rubber over a 5mm neoprene core for flexible, waterproof comfort
- > ZXT Rubber is ozone, abrasion and tear resistant with added tensile strength
- Active Fit with adjustable gusset for easy on/off and a secure, comfortable fit on foot
- Textured finger grips and angled top band make it easy to grab hold and pull on
- Molded kick-off heel plate for easy hands-free removal
- Multilayer rubber on the toe, heel and vamp for added durability and support
- Moisture-wicking and quick-drying polyester jersey liner



### ALL AROUNDER

A versatile, non-loading outsole that's built to take on the mud and muck from dawn to dusk.







STYLE	HEIGHT	WEIGHT	COLOR	INSULATION	COMFORT ZONE
610032	14"	3.0 LBS	CHOCOLATE/PLUM	5MM NEOPRENE	-20 T0 70°F
610037	14"	3.0 LBS	BLACK/TAN	5MM NEOPRENE	-20 T0 70°F

SIZES: 5-11 WHOLE SIZES LINING: JERSEY FOOTBED: REMOVABLE EVA

- ► Hand-laid premium ZXT Rubber over a 5mm neoprene core for flexible, waterproof comfort
- ► Active Fit for easy on/off and a secure, comfortable fit on foot
- Multilayer rubber on the toe and heel plus a shin guard for added durability and protection
- Moisture-wicking and quick-drying polyester jersey liner



ALPHA LITE DIAMOND Excellent all-around traction for a variety of conditions.





ANTARCTIC
This rugged outsole's
multi-dimensional lug
pattern makes it ideal for
cold weather traction.







STYLE	HEIGHT	WEIGHT	COLOR	INSULATION	COMFORT ZONE
644104	14"	4.3 LBS	CHOCOLATE/PLUM	7MM NEOPRENE	-40 T0 50°F
644105	14"	4.3 LBS	BLACK/CERULEAN	7MM NEOPRENE	-40 T0 50°F
644108	14"	4.3 LBS	BLACK/TAN	7MM NEOPRENE	-40 T0 50°F

SIZES: 5-11 WHOLE SIZES LINING: PLUSH FLEECE FOOTBED: REMOVABLE PU SHANK: NYLON

- ► Hand-laid premium rubber over an insulating 7mm neoprene core for flexible, waterproof comfort
- Ultra-soft fleece lining for added warmth and comfort
- Active Fit with adjustable neoprene gusset for easy on/off and a secure, comfortable fit on foot
- Textured finger grips and angled top band make it easy to grab hold and pull on
- Molded kick-off heel plate for easy hands-free removal
- Multilayer rubber on the toe, heel and vamp for added durability and support
- Cushioning EVA midsole delivers added insulation underfoot



656111



STYLE HEIGHT WEIGHT COLOR INSULATION **COMFORT ZONE** 10" BLACK/TAN -20 TO 70°F 656110 3.7 LBS **4MM NEOPRENE** 656111 10" 3.7 LBS CLASSIC BROWN 4MM NEOPRENE -20 TO 70°F

SIZES: 5-11 WHOLE SIZES LINING: PLUSH FLEECE FOOTBED: REMOVABLE PU SHANK: NYLON

- Hand-laid premium rubber over a 4mm neoprene core for flexible, waterproof comfort
- Ultra-soft fleece lining for added warmth and comfort
- Active Fit locks heel in pace for a secure, comfortable fit on foot
- Rear stretch panel allows for effortless on/off
- Molded kick-off heel plate for easy hands-free removal
- Thick EVA midsole delivers added insulation underfoot



**AUSTRU** This outsole channels water and slush away for reliable grip in slippery conditions.

# **GRANGE® CHELSEA**

631044



**CHEVRON CLEATED** Trusted for generations because of its reliable traction in a variety of

wet and muddy conditions.

631040



631042



631043



STYLE	HEIGHT	WEIGHT	COLOR	INSULATION	COMFORT ZONE
631040	5"	2.2 LBS	BLACK	NON-INSULATED	40 TO 90°F
631042	5"	2.2 LBS	BLACK/TAN	NON-INSULATED	40 TO 90°F
631043	5"	2.2 LBS	CLASSIC BROWN	NON-INSULATED	40 TO 90°F
631044	5"	2.2 LBS	GRAY/BLACK	NON-INSULATED	40 TO 90°F

**SIZES:** 5-11 WHOLE SIZES LINING: JERSEY FOOTBED: REMOVABLE EVA **SHANK:** FIBERGLASS

- Hand-laid premium ZXT Rubber for durable, waterproof protection
- ZXT Rubber is ozone, abrasion and tear resistant with added tensile strength
- Multilayer rubber on the toe and heel plus a double-layer ribbed vamp for added durability and support
- Side stretch panels and back pull tab for easy on/off
- Ankle Fit locks the heel in place for a comfortable, secure fit








STYLE	HEIGHT	WEIGHT	COLOR	INSULATION	COMFORT ZONE
631125	14"	3.5 LBS	CHOCOLATE	NON-INSULATED	40 TO 90°F
631129	14"	3.5 LBS	BLACK/TAN	NON-INSULATED	40 TO 90°F
631151	14"	3.5 LBS	BALSAM GREEN	NON-INSULATED	40 TO 90°F

SIZES: 5-11 WHOLE SIZES LINING: NYLON FOOTBED: REMOVABLE EVA SHANK: FIBERGLASS

- ► Hand-laid premium ZXT Rubber for durable, waterproof protection
- > ZXT Rubber is ozone, abrasion and tear resistant with added tensile strength
- Multilayer rubber on the toe and heel plus a double-layer, ribbed vamp for added durability and support
- Ankle Fit locks the heel in place and top strap is adjustable for a comfortable, secure fit



CHEVRON CLEATED
Trusted for generations
because of its reliable
traction in a variety of
wet and muddy conditions.



**⇒** INDUSTRIAL

### AEROGUARD AP



STYLE	HEIGHT	WEIGHT	COLOR	INSULATION	SAFETY
257110	16"	7.8 LBS	BLACK	12MM INSULATION	ST/MET/PR/EH/CR/OS

SIZES: 6-15 WHOLE SIZES LINING: JERSEY FOOTBED: REMOVABLE PU SHANK: POLYPROPYLENE 

- ► Patented AeroForm® technology delivers revolutionary comfort and durability
- Molded polyurethane over a 7mm neoprene core for flexible, waterproof comfort
- Thick polyurethane midsole for best-in-class cushioning and insulation underfoot
- Oversized shank covers the entire arch area for added stability and support
- Impact Shield reinforced shin, ankle and heel provides added durability
- Molded kick-off heel plate for easy hands-free removal
- Active Fit with adjustable neoprene gusset for easy on/off and a secure, comfortable fit on foot
- Moisture wicking and quick-drying polyester jersey liner
- Non-metallic safety toe, metatarsal guard and puncture-resistant midsole



### **AEROGUARD**

A stable and sure-footed outsole with a 90° heel and oiland slip-resistant traction.

### AERO INSULATOR NMT

664554





WINTER TREAD
Generous surface area
helps this outsole grip
on wet surfaces.

# STYLE HEIGHT WEIGHT COLOR INSULATION SAFETY 664554 14" 5.0 LBS BLACK 15MM / 1000G EQUIVALENT ST/MET/EH

SIZES: 7-15 WHOLE SIZES LINING: FLEECE FOOTBED: REMOVABLE PU SHANK: POLYPROPYLENE COMFORT ZONE: -60 TO 30°F TOE: COMPOSITE ASTM STANDARDS: F2413-18 M I/75 C/75 MT/75 EH

- Patented AeroForm® technology delivers revolutionary comfort and durability
- 10mm molded polyurethane shell for ultra-lightweight, warm, flexible, waterproof comfort
- Fully fleece-lined, 5mm neoprene core for added warmth and comfort
- 15mm dual-density polyurethane midsole for best-in-class cushioning, support and insulation underfoot
- Polyurethane reinforced shin provides added durability
- Oversized shank covers the entire arch area for added stability and support
- Molded kick-off heel plate for easy hands-free removal
- Active Fit with adjustable neoprene gusset for easy on/off and a secure, comfortable fit on foot
- Lightweight, non-metallic safety toe won't transfer cold to the feet
- AeroForm® polyurethane shell provides full metatarsal protection

### ALPHA THERMAL NMT

644103





ANTARCTIC
This rugged outsole's
multi-dimensional lug
pattern makes it ideal for
cold weather traction.

STYLE	HEIGHT	WEIGHT	COLOR	INSULATION	SAFETY
644103	16"	6.0 LBS	BLACK	7MM NEOPRENE	ST/EH

SIZES: 7-16 WHOLE SIZES LINING: FLEECE FOOTBED: REMOVABLE PU SHANK: NYLON COMFORT ZONE: -40 TO 50°F TOE: COMPOSITE ASTM STANDARDS: F2413-18 M I/75 C/75 EH

- Hand-laid premium rubber over an insulating 7mm neoprene core for flexible, waterproof comfort
- Fully fleece-lined for added warmth and comfort
- Active Fit with adjustable neoprene gusset for easy on/off and a secure, comfortable fit on foot
- Textured finger grips and angled top band make it easy to grab hold and pull on
- Molded kick-off heel plate for easy hands-free removal
- Multilayer rubber on the toe, heel and vamp for added durability and support
- Thick, cushioning EVA midsole delivers added insulation underfoot
- Lightweight, non-metallic safety toe won't transfer cold to the feet

# **> ALPHA AGGRESSIVE**





### VIBRAM® 132 MONTAGNA

A premium rugged outsole, built with a 90° heel plus oiland slip-resistant traction.

### 00426040



### 426050



MUDLITE An outsole with generous surface area, featuring a 90° heel plus oiland slip-resistant traction

STYLE	HEIGHT	WEIGHT	COLOR	INSULATION	SAFETY
211311	16"	6.5 LBS	BROWN	NON-INSULATED	ST/MET/PR/EH/CR/OS
00426040	16"	5.1 LBS	BROWN	NON-INSULATED	ST/EH/CR/OS
426050	16"	5.1 LBS	BLACK	800G	ST/EH/CR/OS

**SIZES:** 7-14 WHOLE SIZES [211311, 00426040]; 6-15 WHOLE SIZES [426050] LINING: NYLON FOOTBED: REMOVABLE EVA SHANK: FIBERGLASS TOE: STEEL MIDSOLE: RUBBER [211311] **COMFORT ZONE:** 30 TO 80°F [211311, 00426040]; -50 TO 40°F [426050] **MET GUARD: POLYURETHANE [211311]** ASTM STANDARDS: F2413-18 M I/75 C/75 MT/75 EH PR, F903 [211311]; F2413-18 M I/75 C/75 EH, F903 [00426040, 426050]

- Hand-laid premium rubber over a 3.5mm neoprene core for flexible, waterproof comfort
- Rubber compound is tear- and chemical-resistant for heavy-duty, durable protection
- Multilayer rubber on the toe and heel plus a double-layer, ribbed vamp for added durability and support
- Active Fit with adjustable gusset for easy on/off and a secure, comfortable fit on foot
- Doptional 800G Thinsulate™ Ultra Insulation for added warmth around the foot
- Available with safety toe, metatarsal guard and puncture-resistant midsole

### ALPHA AGGRESSIVE CHEMICAL RESISTANCE

### **TEST PERFORMED**

Chemical Penetration

### TEST METHOD USED

ASTM F903

### **TESTING THESE INDUSTRY CHEMICALS**

Acetone Ammonium Hydroxide (30%) Ammonium Sulfate (30%) Aniline Benzene Bromine Butyl Alcohol

Carbon Disulfide Clorox Diesel Fuel Ethylene Glycol Formic Acid Gas (unleaded)

Hydrochloric Acid (30%) Hydrofluoric Acid (50%) Hydrogen Peroxide (50%) Methyl Ethyl Ketone Naphtha Nitric Acid (70%)

Oleic Acid Phosphoric Acid Sodium Hydroxide (50%) Sulfuric Acid (30%) Toluene Xylene

# LACROSSE FALL 2023 CATALOG

### ALPHA RANGE NMT/MET/PR

### 248310 NMT/MET/PR









**ALL AROUNDER OSR** An oil- and slip-resistant outsole that's built to take on the mud and muck from dawn to dusk.

STYLE	HEIGHT	WEIGHT	COLOR	INSULATION	SAFETY
248310	14"	5.9 LBS	BLACK	5MM NEOPRENE	ST/MET/PR/EH/OS
248311	14"	4.5 LBS	BLACK	5MM NEOPRENE	ST/EH/0S

SIZES: 7-16 WHOLE SIZES LINING: JERSEY FOOTBED: REMOVABLE PU SHANK: FIBERGLASS TOE: COMPOSITE COMFORT ZONE: -20 TO 70°F MET GUARD: POLYURETHANE [248310] MIDSOLE: RUBBER [248310] ASTM STANDARDS: F2413-18 M I/75 C/75 MT/75 EH PR [248310]; F2413-18 M I/75 C/75 EH [248311]

- Hand-laid premium ZXT Rubber over a 5mm neoprene core for durable, flexible, waterproof comfort
- ZXT Rubber is ozone, abrasion and tear resistant with added tensile strength
- Active Fit with adjustable gusset for easy on/off and a secure, comfortable fit on foot
- Textured finger grips and angled top band make it easy to grab hold and pull on
- Molded kick-off heel plate for easy hands-free removal
- Multilayer rubber on the toe, heel and vamp for added durability and support
- Moisture-wicking and quick-drying polyester jersey liner
- Non-metallic safety toe and optional metatarsal guard with puncture-resistant midsole

### ΜΕΤΔ-ΡΔС ΔΡ

### 00228265





VIBRAM® 132 MONTAGNA A premium rugged outsole, built with a 90° heel plus oiland slip-resistant traction.

STYLE	HEIGHT	WEIGHT	COLOR	INSULATION	SAFETY
00228265	16"	8.8 LBS	BLACK	NON-INSULATED	ST/MG/PR/EH/OS

SIZES: 7-15 WHOLE SIZES LINING: NYLON FOOTBED: REMOVABLE PU SHANK: FIBERGLASS TOE: ALLOY MET GUARD: RUBBER MIDSOLE: FLEX-SHIELD ASTM STANDARDS: ASTM F2413-18 M I/75 C/75 MT/75 EH PR

- Hand-laid premium ZXT Rubber for durable, waterproof protection
- ZXT Rubber is ozone, abrasion and tear resistant with added tensile strength
- Internal reinforced rubber heel and ankle, plus a flange outsole for best-in-class support and stability
- Multilayer rubber on the toe and heel plus a double-layer, ribbed vamp for added support and protection
- Abrasion-resistant rubber on the metatarsal and toe areas for more durability
- Floating metatarsal guard provides flexible protection
- Lightweight, flexible, non-metallic Flex-Shield puncture-resistant midsole

### 16" META-PAC

### 00228050





### VIBRAM® 132 MONTAGNA

A premium rugged outsole, built with a 90° heel plus oiland slip-resistant traction.

STYLE	HEIGHT	WEIGHT	COLOR	INSULATION	SAFETY
00228050	16"	6.7 LBS	BLACK	NON-INSULATED	ST/MG/EH/OS

SIZES: 7-14 WHOLE SIZES LINING: NYLON FOOTBED: REMOVABLE EVA SHANK: FIBERGLASS TOE: STEEL MET GUARD: RUBBER ASTM STANDARDS: ASTM F2413-18 M I/75 C/75 MT/75 EH

- Hand-laid premium ZXT Rubber for durable, waterproof protection
- ZXT Rubber is ozone, abrasion and tear resistant with added tensile strength
- Ankle Fit locks the heel in place and lacing is adjustable for a comfortable, secure fit
- Multilayer rubber on the toe and heel plus a double-layer ribbed vamp for added support protection
- Floating metatarsal guard provides flexible protection

### 12" META-PAC

### 00228040





TRAC-LITE A multi-purpose outsole that's known for its reliable traction in slippery conditions.

STYLE	HEIGHT	WEIGHT	COLOR	INSULATION	SAFETY
00228040	12"	6.3 LBS	BLACK	NON-INSULATED	ST/MG/PR/EH

SIZES: 7-14 WHOLE SIZES LINING: NYLON FOOTBED: REMOVABLE EVA SHANK: FIBERGLASS MET GUARD: RUBBER MIDSOLE: STEEL ASTM STANDARDS: F2413-18 M I/75 C/75 MT/75 EH PR

- Hand-laid premium ZXT Rubber for durable, waterproof protection
- ZXT Rubber is ozone, abrasion and tear resistant with added tensile strength
- Ankle Fit locks the heel in place and lacing is adjustable for a comfortable, secure fit
- Multilayer rubber on the toe, heel and vamp for added support and protection
- Abrasion-resistant rubber on the metatarsal and toe areas for more durability
- Floating metatarsal guard provides flexible protection





**TRAC-LITE**A multi-purpose outsole that's known for its reliable traction in slippery conditions.

STYLE	HEIGHT	WEIGHT	COLOR	INSULATION	SAFETY
00228260	16"	6.6 LBS	BLACK	NON-INSULATED	ST/MG/PR/EH

SIZES: 6-16 WHOLE SIZES LINING: NYLON FOOTBED: REMOVABLE EVA SHANK: FIBERGLASS

TOE: STEEL MET GUARD: RUBBER MIDSOLE: STEEL ASTM STANDARDS: F2413-18 M I/75 C/75 MT/75 EH PR

- ► Hand-laid premium ZXT Rubber for durable, waterproof protection
- ZXT Rubber is ozone, abrasion and tear resistant with added tensile strength
- Multilayer rubber on the toe and heel, plus a double-layer ribbed vamp for added support and protection
- Abrasion-resistant rubber on the toe area for more durability
- Full metatarsal guard provides maximum protection

# META HIP BOOT

24509099





TRAC-LITE
A multi-purpose outsole
that's known for its reliable
traction in slippery conditions.

SIZES: 7-15 WHOLE SIZES LINING: CANVAS FOOTBED: REMOVABLE EVA SHANK: FIBERGLASS

TOE: STEEL MET GUARD: RUBBER MIDSOLE: STEEL ASTM STANDARDS: F2413-18 M I/75 C/75 MT/75 EH PR

- Hand-laid premium ZXT Rubber for durable, waterproof protection
- ZXT Rubber is ozone, abrasion and tear resistant with added tensile strength
- Multilayer rubber on the toe and heel, plus a double-layer, ribbed vamp for added support and protection
- Abrasion-resistant rubber on the thigh, metatarsal and toe areas for more durability
- Floating metatarsal guard provides flexible protection





TRAC-LITE A multi-purpose outsole that's known for its reliable traction in slippery conditions.

STYLE	HEIGHT	WEIGHT	COLOR	INSULATION	SAFETY
00227050	16"	6.6 LBS	RUST	NON-INSULATED	ST/MG/PR/EH

SIZES: 7-14 WHOLE SIZES LINING: NYLON FOOTBED: REMOVABLE EVA SHANK: FIBERGLASS TOE: STEEL MET GUARD: RUBBER MIDSOLE: STEEL ASTM STANDARDS: F2413-18 M 1/75 C/75 MT/75 EH PR

- Hand-laid premium ZXT Rubber for durable, waterproof protection
- ZXT Rubber is ozone, abrasion and tear resistant with added tensile strength
- Multilayer rubber on the toe, heel and vamp for added support and protection
- Abrasion-resistant rubber on the metatarsal area for more durability
- Full metatarsal guard provides maximum protection
- Top strap is adjustable for a secure fit

<b>&gt;</b>	PAC
	IAU

00223050





TRAC-LITE A multi-purpose outsole that's known for its reliable traction in slippery conditions.

STYLE	HEIGHT	WEIGHT	COLOR	INSULATION	SAFETY
00223050	16"	4.5 LBS	RUST	NON-INSULATED	ST/EH

SIZES: 7-14 WHOLE SIZES LINING: NYLON FOOTBED: REMOVABLE EVA SHANK: STEEL TOE: STEEL ASTM STANDARDS: ASTM F2413-18 M I/75 C/75 EH

- Hand-laid premium ZXT Rubber for durable, waterproof protection
- ZXT Rubber is ozone, abrasion and tear resistant with added tensile strength
- Ankle Fit locks the heel in place and top strap is adjustable for a comfortable, secure fit
- Multilayer rubber on the toe and heel for added support and protection
- Abrasion-resistant rubber on the toe plus a double-layer, ribbed vamp for more durability

### INSULATED PAC

### 00223120





**TRAC-LITE**A multi-purpose outsole that's known for its reliable traction in slippery conditions.

STYLE	HEIGHT	WEIGHT	COLOR	INSULATION	SAFETY
00223120	12"	6.0 LBS	RED	FOAM	ST/EH

SIZES: 7-14 WHOLE SIZES LINING: NYLON FOOTBED: REMOVABLE EVA SHANK: STEEL TOE: STEEL ASTM STANDARDS: ASTM F2413-18 M I/75 C/75 EH

- Hand-laid premium ZXT Rubber for durable, waterproof protection
- > ZXT Rubber is ozone, abrasion and tear resistant with added tensile strength
- 9mm wool felt midsole and polymeric foam insulation for warmth around the foot
- Ankle Fit locks the heel in place and lacing can be adjusted for a comfortable, secure fit
- Multilayer rubber on the toe and heel for added support and protection
- Abrasion-resistant rubber on the toe plus a double-layer, ribbed vamp for more durability

# **INSULATED STORM HIP BOOT**

### 00109050





TRAC-LITE
A multi-purpose outsole
that's known for its reliable
traction in slippery conditions.

STYLE	HEIGHT	WEIGHT	COLOR	INSULATION	SAFETY
00109050	31"	8.3 LBS	BLACK	FOAM	ST/PR/EH

SIZES: 6-14 WHOLE SIZES LINING: CANVAS FOOTBED: REMOVABLE EVA SHANK: FIBERGLASS TOE: STEEL MIDSOLE: STEEL ASTM STANDARDS: F2413-18 M I/75 C/75 EH PR

- Hand-laid premium ZXT Rubber for durable, waterproof protection
- ZXT Rubber is ozone, abrasion and tear resistant with added tensile strength
- 8mm wool felt midsole with polymeric foam insulation for warmth around the foot
- Heavy-duty canvas lining with internal pull straps for easy on/off
- Multilayer rubber on the toe and heel for added support and protection
- Abrasion-resistant rubber on the toe plus a double-layer, ribbed vamp for more durability
- Added layer of knurled rubber under the arch for protection during shovel work

**SAFETY** 

ST/PR/EH

ST/EH

# LACROSSE FALL 2023 CATALOG

### **DESCRIPTION EXAMPLE 3 ECONOMY KNEE BOOT**

### 24009043





DIAMOND BAR A versatile outsole that's designed for slip-resistant traction.

STYLE	HEIGHT	WEIGHT	COLOR	INSULATION	SAFETY
24009043	16"	5.1 LBS	BLACK	NON-INSULATED	ST/EH

SIZES: 6-15 WHOLE SIZES LINING: NYLON FOOTBED: REMOVABLE EVA SHANK: STEEL

TOE: STEEL ASTM STANDARDS: ASTM F2413-18 M I/75 C/75 EH

Hand-laid rubber for waterproof protection

STYLE

00101110

00267220

HEIGHT

16"

16"

- Multilayer rubber on the toe and heel for added support and protection
- Abrasion-resistant rubber on the toe for more durability

### PREMIUM KNEE BOOT

### 00101110



00267220



SIZES: 6-15 WHOLE SIZES LINING: NYLON FOOTBED: REMOVABLE EVA SHANK: FIBERGLASS [00101110]; STEEL [00267220] TOE: STEEL MIDSOLE: STEEL [00101110] ASTM STANDARDS: F2413-18 M I/75 C/75 EH PR [00101110]; ASTM F2413-18 M I/75 C/75 EH [00267220]

INSULATION

NON-INSULATED

NON-INSULATED

► Hand-laid premium ZXT Rubber for durable, waterproof protection

WEIGHT

5.8 LBS

5.5 LBS

ZXT Rubber is ozone, abrasion and tear resistant with added tensile strength

COLOR

**BLACK** 

**BLACK** 

- Multilayer rubber on the toe and heel for added support and protection
- Abrasion-resistant rubber on the toe plus a double-layer, ribbed vamp for more durability
- Added layer of knurled rubber under the arch for protection during shovel work



TRAC-LITE A multi-purpose outsole that's known for its reliable traction in slippery conditions.



# LACROSSE FALL 2023 CATALOG

### **ECONOMY HIP BOOT**

### 24009091





DIAMOND BAR A versatile outsole that's designed for slip-resistant traction.

STYLE	HEIGHT	WEIGHT	COLOR	INSULATION	SAFETY	
24009091	32"	7.0 LBS	BLACK	NON-INSULATED	ST/EH	

SIZES: 6-14 WHOLE SIZES LINING: CANVAS FOOTBED: REMOVABLE EVA SHANK: STEEL TOE: STEEL **ASTM STANDARDS:** ASTM F2413-18 M I/75 C/75 EH

- Hand-laid rubber for waterproof protection
- Heavy-duty canvas lining with internal pull straps for easier on/off
- Multilayer rubber on the toe and heel for added support and protection
- Abrasion-resistant rubber on the toe and thigh for more durability
- Top strap is adjustable for a secure fit

# **ZXT INSULATOR**

### 191200





TRAC-LITE A multi-purpose outsole that's known for its reliable traction in slippery conditions.

STYLE	HEIGHT	WEIGHT	COLOR	INSULATION	SAFETY
191200	CHEST	13.5 LBS	BLACK	FOAM	

SIZES: 7-15 WHOLE SIZES LINING: CANVAS FOOTBED: REMOVABLE EVA SHANK: STEEL

- ► Hand-laid premium ZXT Rubber for durable, waterproof protection
- ZXT Rubber is ozone, abrasion and tear resistant with added tensile strength
- 9mm wool felt midsole with foam insulation for warmth around the foot
- Heavy-duty canvas lining for long-lasting wear and easier on/off
- Multilayer rubber and internal reinforced zones for maximum durability
- Compatible H-back suspenders available [pg. 80]

# ATS OVERSHOE



229131



STYLE HEIGHT WEIGHT COLOR INSULATION **SAFETY** 229131 5" 3.4 LBS **BLACK** NON-INSULATED 229133 BLACK FLEECE 12" 5.1 LBS

SIZES: 6-18 WHOLE SIZES LINING: NYLON [229131]; FLEECE [229133]

- Hand-laid premium ZXT Rubber for durable, waterproof protection
- ZXT Rubber is ozone, abrasion and tear resistant with added tensile strength
- Industrial strength carbide/tungsten studs are slip resistant on both hard and soft surfaces
- Reinforced rubber lugs for added durability
- Added layer of knurled rubber under the arch for traction and protection when climbing ladders
- Non-corrosive metal buckles for an adjustable, secure fit
- 3M™ Scotchlite™ reflective heel wrap for increased visibility



ATS OVERSHOE Patented outsole design is slip resistant on both soft and hard surfaces.

# **Z SERIES OVERSHOE**

266100



266200



266160



STYLE **HEIGHT** WEIGHT COLOR INSULATION **SAFETY** 266100 5" **BLACK** NON-INSULATED 2.8 LBS 266160 11" 4.0 LBS **BLACK** NON-INSULATED 266200 14" 4.5 LBS **BLACK** NON-INSULATED

SIZES: 7-16 WHOLE SIZES LINING: NYLON

- Hand-laid premium rubber for durable, waterproof protection
- Built to fit over flat heel footwear with adjustable, non-corrosive metal buckles for a secure fit

DIAMOND CHEVRON Outsole lugs deliver

multi-directional traction that won't track mud or dirt.

### ZXT BUCKLE HEEL OVERSHOE

### 00267140



HEX-TREAD
A low-lug outsole
built for increased
stability and traction
on ladder rungs.

STYLE	HEIGHT	WEIGHT	COLOR	INSULATION	SAFETY
00267140	14"	5.8 LBS	BLACK	NON-INSULATED	

SIZES: 7-16 WHOLE SIZES LINING: NYLON

- ► Hand-laid premium ZXT Rubber for durable, waterproof protection
- ZXT Rubber is ozone, abrasion and tear resistant with added tensile strength
- Built to fit over deep heel footwear
- Non-corrosive metal buckles and 3M™ Scotchlite™ reflective heel wrap

### ZXT BUCKLE WEDGE OVERSHOE

#### 267190



HEX-TREAD
A low-lug outsole
built for increased
stability and traction
on ladder rungs.

STYLE	HEIGHT	WEIGHT	COLOR	INSULATION	SAFETY
267190	14"	5.8 LBS	BLACK	NON-INSULATED	

SIZES: 7-16 WHOLE SIZES LINING: NYLON

- Hand-laid premium ZXT Rubber for durable, waterproof protection
- ZXT Rubber is ozone, abrasion and tear resistant with added tensile strength
- Built to fit over wedge or flat heel footwear
- Non-corrosive metal buckles and 3M™ Scotchlite™ reflective heel wrap

### **DITTE UTAH BROGUE OVERSHOE**

### 100030



CHEVRON
Outsole lugs deliver
multi-directional
traction that won't
track mud or dirt.

### 00300060



STYLE	HEIGHT	WEIGHT	COLOR	INSULATION	SAFETY
100030	13"	4.0 LBS	BLACK	NON-INSULATED	
00300060	14"	4.4 LBS	BLACK	NON-INSULATED	

SIZES: 7-16 WHOLE SIZES LINING: NYLON

- ► Hand-laid premium ZXT Rubber for durable, waterproof protection
- ZXT Rubber is ozone, abrasion and tear resistant with added tensile strength
- Built to wear over standard leather work boots; adjustable top strap for a secure fit
- Oversized to fit protective toe and high-vamp boots; adjustable top strap for a secure fit



# YOUTH WADER SIZE CHART



BOOT SIZE	INSEAM	OUTSEAM	CHEST/WAIST
13	23	32	30
1	24	34	31
2	26	37	31
3	26	38	34
4	27	41	36
5	28	45	38
6	29	47	39
7	31	50	42
8	33	54	44

NEOPRENE WADERS CAN ACCOMMODATE A RANGE OF SIZES DUE TO THE HIGH DEGREE OF STRETCH.

**BOOT SIZE** WADERS ARE AVAILABLE IN FULL SIZES AND ONE WIDTH ONLY. IT IS RECOMMENDED THAT HALF SIZES ORDER THE NEXT FULL SIZE LISTED ON THE CHART.

**INSEAM MEASUREMENT FROM CROTCH TO FLOOR** 

**OUTSEAM** MEASUREMENT FROM ARMPIT TO FLOOR

CHEST/WAIST MEASUREMENT AROUND WIDEST PART OF CHEST OR WAIST

MEASUREMENTS MAY VARY +/- 1" DEPENDING ON STYLE.





**SWAMP-LITE** A versatile outsole made for superior traction in mud, marsh and everywhere in between.

STYLE	PATTERN	BOOT INSULATION	UPPER INSULATION
700320	REALTREE MAX-5®	1000G	3.5MM NEOPRENE

SIZES: 13-8 WHOLE SIZES FOOTBED: REMOVABLE EVA SHANK: STEEL

### **UPPER**

- Insulating 3.5mm stretch neoprene is 100% waterproof with double-stitched and taped seams
- Polyurethane reinforced knees and seat, plus abrasion-resistant Brush Tuff bi-directional material for protection and durability
- Hand warmer, top-loading pocket and built-in call holder provide storage
- Buckled straps can be used as a belt when the wader is folded down

### **BOOT**

- Hand-laid premium rubber for durable, waterproof comfort
- 1000G Thinsulate™ Ultra Insulation for warmth
- Ankle Fit locks the heel in place for a comfortable, secure fit
- Multilayer rubber with abrasion-resistant toe and heel caps for added durability

### LIL' BURLY®

266003





**CHEVRON CLEATED** Trusted for generations because of its reliable traction in a variety of wet and muddy conditions.

STYLE	HEIGHT	WEIGHT	COLOR	INSULATION	COMFORT ZONE
266003	9"	2.5 LBS	OD GREEN	FOAM	-20 T0 70°F

SIZES: 11-6 WHOLE SIZES LINING: NYLON FOOTBED: REMOVABLE EVA SHANK: FIBERGLASS

- ► Hand-laid premium ZXT Rubber for durable, waterproof, scent-free protection
- ZXT Rubber is ozone, abrasion and tear resistant with added tensile strength
- 9mm wool felt midsole and polymeric foam insulation for warmth around the foot
- Multilayer rubber on the toe and heel plus a double-layer, ribbed vamp for added durability and support
- Ankle Fit locks the heel in place for a comfortable, secure fit
- Molded kick-off heel plate for easy hands-free removal





ALPHA LITE Excellent all-around traction for a variety of conditions.

STYLE	HEIGHT	WEIGHT	COLOR	INSULATION	COMFORT ZONE
610245	9"-11"	2.5 LBS	REALTREE XTRA®	5MM NEOPRENE	-20 T0 70°F
610247	9"-11"	3.0 LBS	REALTREE XTRA®	1000G	-60 TO 30°F

SIZES: 11-6 WHOLE SIZES LINING: JERSEY FOOTBED: REMOVABLE EVA

- Hand-laid premium ZXT Rubber over a 5mm neoprene core for durable, flexible waterproof comfort
- ZXT rubber is ozone, abrasion and tear resistant with added tensile strength
- Active Fit for easy on/off and a secure, comfortable fit on foot
- Multilayer rubber on the toe and heel with a double-layer vamp for added support and durability
- Rubber grips and angled top band make it easy to grab hold and pull on
- Moisture-wicking and quick-drying polyester jersey liner
- Graded heights: Sizes 11-13 are 9", sizes 1-3 are 10", sizes 4-6 are 11"

# **⇒** LIL' GRANGE®

631200



**CHEVRON CLEATED** Trusted for generations because of its reliable traction in a variety of wet and muddy conditions.

631201



631202



STYLE	HEIGHT	WEIGHT	COLOR	INSULATION	COMFORT ZONE
631200	6.5-11"	2.2 LBS	BLACK/GOLD	NON-INSULATED	40 TO 90°F
631201	6.5-11"	2.2 LBS	BLACK/BLUE	NON-INSULATED	40 TO 90°F
631202	6.5-11"	2.2 LBS	PURPLE/PINK	NON-INSULATED	40 TO 90°F

SIZES: 6-6 WHOLE SIZES LINING: NYLON

FOOTBED: REMOVABLE EVA

- ► Hand-laid premium ZXT Rubber for durable, waterproof, scent-free protection
- ZXT Rubber is ozone, abrasion and tear resistant with added tensile strength
- Multilayer rubber on the toe and heel plus a double-layer, ribbed vamp for added durability and support
- Ankle Fit locks the heel in place and top strap is adjustable for a comfortable, secure fit
- Graded heights: Sizes 6-7 are 6.5", sizes 8-10 are 7.5", 11-13 are 9", sizes 1-3 are 10", sizes 4-6 are 11"



### WALLOWA SOCK SYSTEM



STYLE	HEIGHT	COLOR	SIZES
913330	OVER CALF	OATMEAL	S, M, L, XL

MATERIALS: 50% ECO COOLMAX POLYESTER, 46% NYLON, 2% POLYESTER, 2% LYCRA [LINER]; 54% MERINO WOOL, 35% NYLON, 9% POLYESTER, 2% LYCRA [OTC]

- Lightweight liner features Eco-Coolmax, made with 100% recycled materials
- Eco-Coolmax greatly reduces blisters by moving moisture away from the foot
- OTC sock features fully cushioned footbed and shin for maximum comfort
- Merino wool is breathable and anti-microbial
- Made in USA with imported components

# **COPPER SOCKS**



STYLE	HEIGHT	WEIGHT	COLOR	SIZES
913326	CREW	LIGHTWEIGHT	OLIVE	S, M, L, XL
913327	OVER CALF	MIDWEIGHT	OD GREEN	S, M, L, XL

MATERIALS: 63% MERINO, 8% CUTEC COPPER, 25% NYLON, 4% SPANDEX [913326]; 68% MERINO, 7% CUTEC COPPER, 22% NYLON, 3% SPANDEX [913327]

- CuTec® copper fibers reduce odor
- Underfoot cushioning and flat toe seam for added comfort
- Merino wool is soft and naturally breathable
- Made in the USA with imported components

LaCrosse® Sock Sizing

Men's: S <6; M 6-8.5; L 9-12; XL 12.5-15

### ⇒ ALPHABURLY™ PRO SOCKS



STYLE	HEIGHT	COLOR	SIZES
913328	CREW	LODEN	M, L, XL

MATERIALS: 72% WOOL, 20% NYLON, 7% ULTRASPUN POLYESTER, 1% LYCRA SPANDEX

- Full cushioning for maximum warmth and comfort
- Merino wool is soft and naturally breathable
- Arch support for reduced foot fatigue
- Made in the USA with imported components

# ULTRASPUN® MIDWEIGHT SOCKS



STYLE	HEIGHT	COLOR	SIZES
913321	OVER CALF	OD GREEN	M, L, XL

MATERIALS: 81% US ULTRASPUN®, 17% NYLON, 2% LYCRA®

- Underfoot cushioning and flat toe seam for added comfort
- Ventilation zones for added breathability
- Arch support for reduced foot fatigue
- Made in the USA with imported components

### → MERINO MIDWEIGHT SOCKS



STYLE	HEIGHT	COLOR	SIZES
913322	CREW	OD GREEN	M, L, XL
913323	OVER CALF	OD GREEN	M, L, XL

**MATERIALS:** 70% MERINO WOOL, 28% NYLON, 2% LYCRA® [913322]; 72% MERINO WOOL, 26% NYLON, 2% LYCRA® [913323]

- Underfoot cushioning and flat toe seam for added comfort
- Arch support for reduced foot fatigue
- Merino wool is soft and naturally breathable
- Made in the USA with imported components

### LACES



STYLE	LENGTH	HEIGHT	COLOR
983000	66"	6" BOOTS	BLACK BROWN
983001	76"	8" - 9" BOOTS	BLACK BROWN
983002	86"	10" - 12" BOOTS	BLACK BROWN
983003	104"	14" - 18" BOOTS	BLACK BROWN

- Versatile nylon material
- ► Ideal for use with any LaCrosse® lace-up boot

# **⇒** FLEX SHIELD INSOLE



ST	YLE	SIZES
24	002251	6-14 WHOLE SIZES

- Lenzi L-protection<sup>®</sup> material shields bottom of the foot from puncture wounds
- Lightweight, flexible and non-metallic
- Exceeds ASTM F2413-11 requirement for a punctureresistant midsole by 70lbs
- Added heel cushion provides all-day comfort

# **PAC BOOT LINERS**



STYLE	HEIGHT	SIZES
919959	9.5"	7-15 WHOLE SIZES
918220	10"	6-15 WHOLE SIZES

- Fleece-lined foam for cushioning warmth
- Machine washable; air dry
- ▶ 919959 Ideal for use with Outpost II [pg. 44]
- ▶ 918220 Ideal for use with Ice King [pg. 45]

# **⇒** FELT INSOLE



STYLE	SIZES
902001 6MM	3-14 WHOLE SIZES
902201 9MM	6-14 WHOLE SIZES

- Adds cushion and warmth underfoot
- Improves boot fit
- Provides insulation from cold ground
- ► Ideal for use with any LaCrosse® boot

# **DESCRIPTION** ICEMAN LINER



STYLE	HEIGHT	SIZES
904000	10.5"	7-15 WHOLE SIZES

- Durable 9MM wool for superior warmth
- Moisture-wicking and quick-drying
- Ideal for use with LaCrosse® Iceman [pg. 45]

# AIR CUSHION INSOLE



STYLE	SIZES
24002250	6-14 WHOLE SIZES

- Perforated design provides breathability
- Polyurethane foam layer prevents odor
- Adds cushion and comfort underfoot

79

### **BOOT & WADER REPAIR KIT**



STYLE

### 907022

- 0.75 oz. Aquaseal® urethane repair adhesive
- 2 self adhesive patches
- Application brush included

### H-BACK WADER SUSPENDERS



STYL	E	SIZES
9082	50	ONE SIZE FITS ALL

- 2" wide elastic for comfort and stretch
- Durable, leather fasteners
- Universal sizing fits all
- Ideal for use with LaCrosse® ZXT Insulator [pg. 73]

### **SUEDE & NUBUCK BRUSH**



STYLE

### 980003

- 2 in 1 brush
- Specifically designed to care for suede and nubuck boots
- Nylon and brass bristles remove dirt while restoring the natural nap and texture of the suede or nubuck
- Rubber brush helps to remove stains

# **RUBBER CONDITIONING SPRAY**



STYLE	SIZES
980000	8 OZ

- Stops color-fading
- Prevents UV damage
- Non-glossy/non-slip formula
- Water-based and biodegradable
- Sold in sets of 12

# ODOR ELIMINATOR



STYLE	SIZES
980001	3.4 OZ

- Anti-bacterial. Discourages the build-up of odor by not allowing bacteria to grow and multiply
- Safe to use on products with a waterproof membrane
- PFC free
- Scent free
- Applicable on leather, nubuck, suede, or textile.

### WATERPROOFING CONDITIONER



STYLE	SIZES
980002	3.4 OZ

- Nourishes and conditions suede and nubuck.
- Provides a waterproof barrier on suede and nubuck
- Safe to use on products with a waterproof membrane
- PFC free
- Scent free

80

# NAVIGATOR DAYPACK



STYLE	CAPACITY	COLOR
922301	32L	OD GREEN

- Padded internal pouch for laptop or hydration bladder
- PALS-compatible webbing on both sides of pack
- Multiple internal pockets for organization
- Rubber bottom provides added durability

### **ALPHA CAN COOLER**



STYLE	COLOR
974371	OD GREEN
974372	MOSSY OAK® BOTTOMLAND®
974373	REALTREE EDGE™

- Hand-laid premium rubber construction
- Fully lined with 3.5mm neoprene for insulation
- Fits standard-sized cans
- Sold in sets of 20

# **⇒** EMBROIDERED TRUCKER NEW



STYLE	COLOR
918591	NAVY
918594	CARAMEL

- Uses a Richardson 112 profile
- Mid Profile Unstructured Crown
- Embroidered Patch
- Mesh Back
- Adjustable snapback closure
- Sold in packs of 12

# **⇒ HUNTER BEANIE** NEW



STYLE	COLOR
918592	BLAZE ORANGE
918593	CHARCOAL

- Richardson R18 body with a 4 Top-Seam
- ▶ 100% Acrylic is lightweight, soft, and warm with a wool-like feel
- Leather Clip Label
- One Size Fits Most
- Sold in packs of 12

# **⇒** ELK TRUCKER NEW

@LACROSSE





STYLE	COLOR
918595	KHAKI/COFFEE

- Uses a Richardson 112 FP body
- Low Profile Unstructured Crown
- Screen Print transfer design
- Mesh Back
- Adjustable snapback closure
- Sold in packs of 12

### RUBBER PATCH TRUCKER



5	STYLE	PATTERN
Ş	918582	MOSSY OAK® BOTTOMLAND®

- Medium/low profile crown
- Rubber patch
- Mesh back
- Snap back closure
- Sold in packs of 12

### **> RUBBER PATCH TRUCKER**



STYLE COLOR
918583 BROWN

- Medium/low profile crown
- Rubber patch
- Mesh back
- Snap back closure
- Sold in packs of 12

### **> RUBBER PATCH TRUCKER**



STYLE COLOR
918569 BLACK

- Medium/low profile crown
- Rubber patch
- Mesh back
- Snap back closure
- Sold in packs of 12

### **> FARM SCENE TRUCKER**



STYLE COLOR
918566 CHARCOAL/BLACK

- Medium/low profile crown
- Sublimated patch
- Mesh back
- Snap back closure
- Sold in packs of 12

# **DEER TRUCKER**



STYLE COLOR
918570 CHOCOLATE CHIP/GREY BROWN

- Medium/low profile crown
- Sublimated patch
- Mesh back
- Snap back closure
- Sold in packs of 12

# **DESCRIPTION** EMBROIDERED PATCH HAT



STYLE COLOR
918567 LIGHT OLIVE

- Low profile unstructured crown
- Embroidered patch
- Cotton twill material
- Buckle closure
- Sold in packs of 12

# **BLAZE ORANGE TRUCKER**



STYLE COLOR
915012 BLAZE

- Medium profile crown
- Embroidered logo
- Mesh back
- Snap back closure
- Sold in packs of 12

### **FARMING HAT**



STYLE	COLOR
918568	NAVY/KHAKI

- Low profile crown
- Sublimated patch
- Mesh back
- Snap back closure
- Sold in packs of 12

# **⇒** FOREVER FORWARD TEE NEW



STYLE	COLOR	SIZES
918589	GREEN	XS; S; M; L; XL; XXL

- 95% Polyester, 5% Spandex
- 4-Way Stretch
- ▶ 180 Grams

# ⇒ WHITETAIL TEE NEW



STYLE	COLOR	SIZES
918585	BLACK	XS; S; M; L; XL; XXL

- ▶ 100% Cotton with 2-way stretch
- 200 Grams
- Crewneck with short, raglan sleeves

# **⇒** ELK TEE NEW



STYLE	COLOR	SIZES
918586	BLACK	XS; S; M; L; XL; XXL

- ▶ 100% Cotton with 2-way stretch
- 200 Grams
- Crewneck with short, raglan sleeves

# **≫ WHITETAIL HOODIE** NEW



- STYLE
   COLOR
   SIZES

   918590
   BLACK
   XS; S; M; L; XL; XXL
- ▶ 80% Polyester, 20% Cotton
- 300 Grams
- Crewneck, three panel hood with drawstrings and waistband

# **⇒ ELK HOODIE** NEW



STYLE	COLOR	SIZES
918588	BLACK	XS; S; M; L; XL; XXL

- ▶ 80% Polyester, 20% Cotton
- ▶ 300 Grams
- Crewneck, three panel hood with drawstrings and waistband



### LACROSSE FOOTWEAR INC.

17634 NE AIRPORT WAY, PORTLAND, OREGON 97230 CUSTOMER RESOURCE CENTER: 800.323.B00T (2668) FX: 800.658.9444 CORPORATE HEADQUARTERS: 503.262.0110 FX: 503.262.0115









